DAWN BASIC NAVIGATION





Contents

WHAT IS DAWN?	4
The DAWN Home Page	4
The Main Page	4
Inquiries and File Downloads	
Reports	
State of Nevada Financial System	
The DAWN User's Manual	
DAWN Hours of Operation	
Document Processing	
Document Numbers.	
Example Check Register in Vista Plus	
Example EFT Register in Vista Plus	
VENDOR/VOUCHER/CHECK INQUIRY	
Check Detail	
Voucher Detail	
Vendor Detail	
Vendor Check List	
Vendor Voucher List	
Vendor Document Inquiry	
VENDOR DOCUMENT INQUIRY	. 19
DOCUMENT HISTORY INQUIRY	. 20
DOCUMENT CROSS REFERENCE	. 22
DOWNLOAD VENDOR FILE	. 25
DOWNLOAD CHECK VOUCHER FILE	. 26
SINGLE AUDIT AWARD TRANSACTION DETAIL	. 28
BUDGET STATUS REPORT	. 30
Summary Budget Status Report	. 30
Summary Budget Status Report	. 30
Get Information About Receipts/Funding	. 31
Receipts/Funding Date Ranges	
Receipts/Funding Date Ranges - Transactions	
Receipts/Funding Date Ranges – Work Programs	
Summary Budget Status Report	
Get Information About Obligations	. 34

Obligation Totals by Category Report	. 61
Obligations Totals by Organization	. 62
Totals by Category for an Organization	. 62
Totals by Object for Category	. 63
JOB REPORT MENU	. 64
Job Numbers	. 64
Making a Selection	. 64
List Job Number Totals	. 65
Download Job Details	. 66
List Job Number Totals by Budget Account	. 66
Download Job Details by Budget Account	. 67
List Fund Balance by Job Number Totals	. 68
Download Fund Balance by Job Details	. 69
List ARRA Job Number Summary Totals	. 70
ENCUMBRANCE DETAIL REPORT	.70
FIXED ASSET INVENTORY REPORT	.72
STALE CHECK REPORT	.75

WHAT IS DAWN?

DAWN is a history of transactions in the State of Nevada's financial system, ADVANTAGE.

Agencies enter transactions directly into ADVANTAGE via either uploads or data entry.

During the nightly cycle the completed transactions are processed and posted to budgets.

The day after Payment Vouchers (PVs) are processed, checks are printed or the EFT process begins.

The day after documents process in the nightly cycle, they appear on ADVANTAGE tables, DAWN and Discoverer. Some of the tables in Vista Plus are updated daily, others are updated weekly.

The DAWN Home Page

DAWN does not require a user name or password. Any computer that has access to the State backbone can access DAWN. When you connect to this web site a system status bar should be displayed on the left side with status information that is updated each work day. The system is usually accurate as of 6:00 p.m. the preceding business day.

For assistance with any financial questions, contact the Controller's Office Financial Help Desk at (775) 684-5654. The DAWN link is located on the **Controller's Office Financial Services (COFS)** web page along with other useful financial tools. The COFS web site is located at: <u>http://intra.ktl.nv.gov/</u> The web site address for DAWN is located at: <u>http://dawn12.state.nv.us:7777/swmenu.htm</u>

The Main Page

After you select the DAWN link from the **Controller's Office Financial Services** page, DAWN will open and includes inquiries, file downloads and reports. This class will walk you through each inquiry, file download and reports.

The list below includes descriptions of information included in the various inquiries, file downloads and reports from DAWN.

Inquiries and File Downloads

Data Warehouse User's Manual – The online version of this manual is updated as changes occur.

Vendor/Voucher/Check Inquiry – Displays details of processed payment voucher documents, payments and information regarding vendors.

Vendor History Inquiry – Displays accounting details for all documents processed for a specific vendor number.

Document History Inquiry –Displays the record date, process date, budget fiscal year and the account coding associated with the document.

Document Cross Reference – Displays all documents associated with a specific document. **Download Vendor File** – A downloadable list of all active vendors.

Download Check Voucher File - A downloadable list of agency generated checks and corresponding vendors.

Single Audit Award Transaction Detail – Displays the revenue and expenditure totals for each grant by agency.

Reports

Budget Status Report – Displays the financial status of specific budgets.

Schedule of Revenues by Subsource – Displays revenue information for a specified fund, agency, organization and range of revenue GLs including sub-revenue codes within a specified date range.

Trial Balance – Displays GL account balances at the fund level.

Vendor Book by Agency – Creates an easy-to-read, printable and downloadable agency-specific listing of vendors paid by that agency.

Transaction Exception Report – Displays an agency-specific listing of documents currently on the Document Listing (SUSF) table awaiting action.

Receivable GL Detail – Displays a summary of transactions in General Ledger (Balance Sheet) accounts 1600 through 1699.

Overpayment GL Detail –Displays a summary of transactions in General Ledger (Balance Sheet) account 2189.

Chart of Accounts – Displays specific Chart of Accounts elements for use in document preparation.

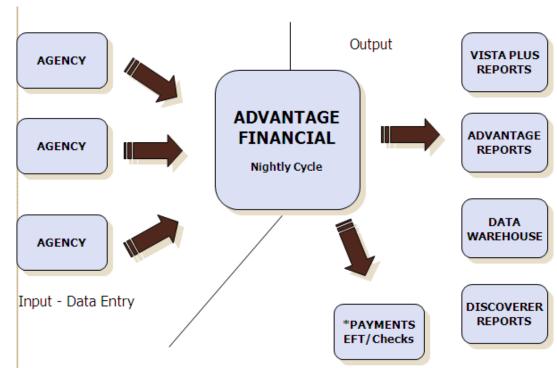
Internal Budget Report – Allows agencies to establish non-restrictive budgets at levels other than the category for internal monitoring and to see the progress against those internal budgets. Displays obligation totals by category or organization or transaction details. Displays revenue totals by organization or displays transaction details for entire budget.

Job Report Menu – Displays financial information for specific job number(s) assigned to agency programs or projects.

Encumbrance Detail Report – Displays purchasing documents that have encumbered budgetary funds.

Fixed Asset Inventory Report – Displays a current, customized fixed-asset inventory listed in Excel format.

Stale Check Report – Displays a list of an agency's stale dated warrants.



State of Nevada Financial System

The DAWN User's Manual

The first download available on the left side under **Inquiries and File Downloads** is the Data Warehouse User's Manual. This manual is also available on the Controller's web site in the Help Desk area. The DAWN manual is updated as changes are made in DAWN and you can find the revision date listed on each page in the lower right hand corner.

DAWN Hours of Operation

- DAWN is available for use Monday through Friday 6:00am 8:00pm
- DAWN may be taken down for maintenance on weekends, sometimes without notice to users.
- DAWN is taken down one Sunday each month for maintenance.

Document Processing

Documents Processed at each Agency:

- Cash Receipt (CR) records deposits
- Payment Voucher (PV, PVE) records expenditures and generate payments
- Journal Voucher (JVR, JVD) records corrections and reallocations
- Requisitions, Receivers (RX, RXQ, RC) records purchases through Purchasing Division (>\$5,000)
- Fixed Assets (FA) records inventory

Documents Processed at the Controller's Office:

- Billing Claims payment for goods and services
- Some JVs special transactions between agencies
- Work Programs records appropriations to an agency

Document Numbers

Document ID is made up of 3 parts:

- Document type or transaction code
- Agency number
- Unique document number (up to 11 characters maximum). Special characters cannot be used.

Document Types	<u>Agency</u>	Unique Document Number
Cash Receipts (CR) Payment Vouchers (PV/PVE) Journal Vouchers (JVD/JVR) Receivers (RC) Requisitions (RXRXQ) Live/Paper Checks (AD)	XXX XXX XXX XXX XXX XXX	Deposit slip number Auto document numbering or agency assigned Auto document numbering or agency assigned Auto document numbering or agency assigned Assigned System assigned
Electronic Funds Transfers (EF)		System assigned

Example Check Register in Vista Plus

EPORT ID: ACHK		OFFICE OF TH CHECK REGISTE	OF NEVADA E STATE CONTROL: R BY CHECK CATE RITTEN 07/27/20	GORY		PAGE: RUN DATE: 07/27/20: RUN TIME: 18:28::
	RETARY OF STATE NSACTION CODE: AD BANK: 01	WELLS FARGO			BANK ACCOUNT 4000101	1030
CHECK NUMBER	VENDOR NAME	VENDOR CODE	VOUCHER NUMBER	VOUCHER DATE	VENDOR INVOICE	PAYMENT AMOUNT
				TOTAL FOR	CHECK:	20.00
00003196850	MASERGY CLOUD COMMUNICATIONS	MISC 040	040RF000014528	07 22 16 TOTAL FOR	CHECK:	75.00 75.00
00003196851	MOORE, TRAVIS	MISC 040	040RF000014527	07 22 16 TOTAL FOR	CHECK:	100.00 100.00
00003196852	NATIONAL DIAPER BANK NETWORK	MISC 040	040RF000014539	07 27 16 TOTAL FOR	CHECK:	50.00 50.00
00003196853	PEPPER JAY PRODUCTION LLC	MISC 040	040RF000014513	07 11 16 TOTAL FOR	CHECK:	750.00 750.00
00003196854	REYNOLDS INTERNATIONAL LLC	MISC 040	040RF000014521	07 13 16 TOTAL FOR	CHECK:	150.00 150.00
00003196855	RODRIGUEZ, ALLYSON M	MISC 040	040RF000014536	07 27 16 TOTAL FOR	CHECK:	175.00 175.00
00003196856	SCHULTZ, FRANK H	MISC 040	040RF000014526	07 22 16 TOTAL FOR	CHECK:	75.00 75.00

Example EFT Register in Vista Plus

REPORT ID: EC 082-00-		VOUCHER PAN	OFFICE OF TH	OF NEVADA E STATE CONTROL: DNIC FUNDS TRAN: DN 07/28/2016 AI	*** JER SFER REGISTER ND SETTLE ON 07/29/2016	PAGE: 11 RUN DATE: 07/27/2016 RUN TIME: 18:28:20
	TRANSA	CTION CODE: EF BANK: 01 W	VELLS FARGO		BANK ACCOUNT	4000101030
ADVICE NUMBER	EMAIL	VENDOR NAME	VENDOR CODE	VOUCHER NUMBER	VOUCHER VENDOR DATE INVOICE	PAYMENT AMOUNT
00009863785	Y	AUTOMATED TEMPERATURE CONTROLS	PUR0003825	08200001512278	07 22 16 1ST QTR FY16 3RD QTR FY15 4TH QTR FY15 TOTAL FOR CHECK:	0.50 0.01 0.24 0.75
00009863786	Y	NELSON ELECTRIC COMPANY INC	PUR0004455	08200001512446	07 22 16 1ST QTR FY16 2ND QTR 2015 3RD QTR FY15 4TH QTR FY15 TOTAL FOR CHECK:	5.76 5.76 4.82 4.80 21.14
00009863787	Y	OTIS ELEVATOR COMPANY	PUR0005666B	0828G000005868	07 21 16 SAL06082 SAL06082A SAL06082B SAL06082C SAL06082D SAL32872005 TOTAL FOR CHECK:	$\begin{array}{c} 2,105.00\\ 510.00\\ 1,263.00\\ 319.25\\ 340.00\\ 3,001.00\\ 7,538.25 \end{array}$
00009863788	Y	CUSTOM HOMES BY CHATEAU LLC	T27032615 A	08200001512296	07 22 16 3RD QTR FY15 4TH QTR FY15 TOTAL FOR CHECK:	0.01 0.01 0.02
00009863789	Y	CONTRACT FLOORING & INTERIOR	т27032773	08200001512920	07 26 16 1ST QTR FY16 4TH QTR FY15 TOTAL FOR CHECK:	0.19 0.16 0.35

VENDOR/VOUCHER/CHECK INQUIRY

In **Vendor/Voucher/Check Inquiry** you can search by the check number, the voucher number or the vendor information and access the same body of information.

Vendor Detail - Displays the vendor number, vendor name, address, phone, a portion of the vendor's federal ID number, year-to-date (YTD) amounts, etc.

Voucher Detail - Displays the voucher number and amount, vendor name and number, fiscal year, process date, check issue date, check status and the complete account coding used in the payment voucher.

Check Detail - Displays details about a specific check.

Check Detail

We will be searching for check# 2884293 using the format shown, i.e. 00002884293.

Office of Che Check Number		troller)		
	Ch	eck Detail			
	T01001010		TITA TAT CO		
Vendor Number:	181081518	Vendor Name:	HENRY SC	HEIN IN	С
Vendor Number: Issued to:	181081518	Vendor Name:	HENRY SC	HEIN IN	С
	181081318	vendor Name:	HENRY SC	HEIN IN	c
Issued to:	181081318	Vendor Name: State:	HENRY SC	Zip:	
Issued to: Address: City:	AD00002884293			Zip:	

Vendor Number - each vendor has a unique number tied to a name and address. **Vendor Name** - legal name of vendor.

Issued To - completed with a vendor name and address if a MISC vendor number is used.

Check Number – **AD** or automatic disbursement, is a paper check; **EF** is an electronic funds transfer.

Issue Date - the day the check went through the nightly cycle.

Status Change Date - date the payment was cashed, went stale, etc.

Amount - check total, may be a combination of payment vouchers from a single agency. **Status:**

- A Reverted
- C Cleared/Cashed
- **O** Outstanding
- S Stale
- I Reissued
- P Paid (manually by the

Treasurer's Office)

V – Void

Listed at the bottom of the **Check Detail** screen are links to **Vendor Detail** and **Voucher Detail**.

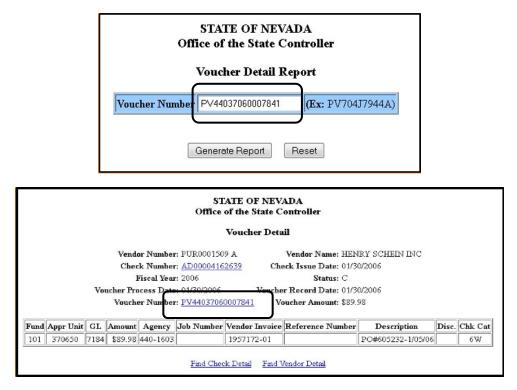
	VENDOR	DETAIL								
Vendor Number:	T\$10\$1318	Address Indicator:								
Vendor Type:		Misc. Vendor Indicator:	N							
		1099 Indicator:	N							
Vendor Name:	HENRY SCHEIN INC	Taxpayer Id:	*****6595		otto ott	TIOTICTE		TOT		
Alternate Name:		Payment Hold Indicator:	P		CHECK	VOUCHE	КL	IST		
Address		EFT Status:	N	1.028						
	DEPT CH 10241	Single Check Requested:	N		~					
City:	PALATINE	Text Flag:	Y		C	heck: 00002884293				
State:	IL	Prevent Deletion:	N							
Zip Code:	60055-0241	Establishment Date:	07/01/1950	Voucher Number	Charle Date	Vanakan Amand	Engl	Dent		GL
		Last Action Date:	01/20/2006	voucher Number	Check Date	voucher Amount	runa	Dept.	Approp.	GL
Phone:	800/972-2611	Calendar YTD Amount:	\$.00	PV44037060000041	12/27/2001	\$1,159,47	101	440-1703	370650	7026
Comments:	USE PUR0001509 A	Prior Calendar Year Amount:	\$.00	-						
Vendor Fax:		Fiscal YTD Amount:	\$.00	PV44037060000042	12/27/2001	\$149.16	101	440-5903	370604	7094
ditional Address:		Prior Fiscal Year Amount:	\$.00	Exercise and a second s	1. Contraction of the second sec	1			12.1 / M.Scolling	Construction of the local division of the lo

Vendor Detail or Voucher Detail is then displayed for the same search criteria used in Check Detail.

Please note that most hyperlinks in DAWN will direct us to the Document History Inquiry regarding that document.

Voucher Detail

We will be searching for payment voucher **PV 440 37060007841** using the format shown, i.e. **PV44037060007841**.



Vendor Number - each vendor has a unique number tied to a name and address. **Vendor Name** - legal name of the vendor.

Check Number - **AD** is an automatic disbursement or a paper check; **EF** is an electronic funds transfer.

Check Issue Date - the day the check went through the nightly cycle.

Fiscal Year - displays the fiscal year for which the payment voucher was processed.

Status - date the payment was cashed, went stale, etc.

Voucher Process Date –the date the payment voucher went through the nightly cycle.

Voucher Record Date - the date entered on the document.

Voucher Number - the payment voucher(s) which triggered the creation of the check.

Voucher Amount - the amount the payment voucher was written for, may not be the amount of the check.

Account Coding - all lines of account coding for this voucher.

Check Detail and **Vendor Detail** can then be displayed for the same search criteria used in **Voucher Detail**.

							STATE OF NEV Office of the State C		
							Vendor Deta	11	
						Vendor Number:	PUR0001509	Address Indicator:	A
	STATE	OF NEVAL) 4			Vendor Type:		Misc. Vendor Indicator:	N
		he State Con						1099 Indicator:	N
						Vendor Name:	HENRY SCHEIN INC DBA	Taxpayer Id:	*****659
	Cł	eck Detail				Alternate Name:	HENRY SCHEIN MATRX	Payment Hold Indicator:	N
						Address:	HENRY SCHEIN MATRX	EFT Status:	A
Vandan Numban	PUR0001509 A	Vandan Namas	UENDV SO	UEIN IN	c		DEPT CH 10241	Single Check Requested:	N
	HENRY SCHEIN		HEINKI SC		<u> </u>	City:	PALATINE	Text Flag:	S Y
		INC				State:	L	Prevent Deletion:	N
Address:						Zip Code:	60055-0241	Establishment Date:	01/21/200
	DEPT CH 10241			-				Last Action Date:	08/21/201
City:	PALATINE	State:	IL	Zip:	60055-0241	Phone:	800/845-3550	Calendar YTD Amount:	\$.0
			7			Comments:		Prior Calendar Year Amount:	\$.0
Check Number:	AD00004162639	Issue Date:	01/30/2006	Amount:	\$581.69	Vendor Fax:	800/533-4793	Fiscal YTD Amount:	\$.0
Status Change Date:	02/08/2006	Status:	C			Email Address:	ADIL HAQ@HENRYSCHEIN.COM	Prior Fiscal Year Amount:	\$3,229.7
	Find Vendor De	tail <u>Find Vou</u>	<u>cher Detail</u>		.*.	Vend	lor Check List Vendor Voucher List	<u>Vendor Document Inquiry</u>	

Vendor Detail

⊙ Get Vendor Detail List	O Include Deleted and Inactives
	or Number or Federal ID r Vendor Street Address)
Vendor Number:	
Federal ID:	
Vendor Name:	
venuor rvame.	

- Select Get Vendor Detail List or Include Deleted and Inactives.
- Get Vendor Detail List is set as the default and displays active vendors only.
- Include Deleted and Inactives will display all vendor records based on your search criteria, with the active vendors listed at the top and the inactive or deleted vendors listed below them.
- Enter either a Vendor Number or Federal ID or Vendor Name or Vendor Street Address.
- Select Generate Report.

There are several ways to search for a vendor in Vendor Detail Inquiry.

Vendor Number - must be exact:

- T vendors- outside businesses, originally established by the Controller's Office.
- **PUR** vendors outside businesses, originally established by the Purchasing Division.
- **MISC XXX** vendors XXX is the agency number. Established to allow one-time reimbursement of an overpayment. Cannot be used with tax reportable GLs.

- **D** vendors agencies within the State of Nevada. Typically used to replenish petty cash or to make payments to the University system.
- **5-digit Internal ID** state employees. Searching for state employees in DAWN must be done using their social security number.

Federal ID - must be exact. Search by the vendor's federal tax ID number or social security number. For details on State of Nevada employees, you must use their social security number in the federal ID field. The employee's five-digit internal ID number cannot be used. This is the only way to access vendor information in DAWN for state employees.

Vendor Name - Search by the full or partial vendor name or use a wild-card search (use %). **Vendor Street Address** - Search by the complete or partial vendor address or use a wild-card search (use %).

Wild card searches allow the user to search for a string of data containing parameters defined by the user.

⊙ Get Vendor Detail List	O Include Deleted and Inactive
	dor Number or Federal ID or Vendor Street Address)
Vendor Number:	
Federal ID:	
	%Clark%
Vendor Name:	76 GIAIN 76

Using % before the word to be searched (i.e., %Clark) will result in a list of Clarks with any phrase before the word (i.e., John Clark, Mary Clark, etc.).

Using % after the word to be searched (i.e., Clark%) will result in a list of Clarks with any phrase following the word (i.e., Clark Frameworks, Clark Drywall, etc.).

Using % before and after the word to be searched (i.e., %Clark%) will result in a list of Clarks with phrases before and after the search word (i.e., John Clark Classy Frameworks, Mary Clark Drywalls 'R Us, etc.).

Outcome example of a wild card search for the address 833 N % (using Include Deleted and Inactives):

			F NEVADA tate Controller			
yment Hold Indicator Key: Processes as normal or activ		Vendor I For Vendor Street	Detail List t Address: 833 N	%		
		t in progress but will not allow new p in progress and will not allow new pa				
	ment		syments to be mad		umber.	Payment Hold
Stops processing of any pay	ment	in progress and will not allow new pa	syments to be mad	le to this vendor m	umber.	Payment Hole
Stops processing of any pays	ment	in progress and will not allow new pa	syments to be mad	le to this vendor nu Vendor Address	umber. Deleted	<u> </u>

Outcome example of a search for the vendor name, **Greenhouse** (using **Include Deleted and Inactives**):

		Vendor D	etail List			
	or active. any payme	For Vendor Nan nt in progress but will not allow new pay t in progress and will not allow new pay	yments to be mad			
Vendor Nu	mber Ind	Vendor Name	Alternate Name	Vendor Address	Deleted	Payment Hold
T10057800		GREENHOUSE GARDEN CENTER		(89703)		N
T29026171		GREENHOUSE PROJECT, THE		(89703-4102)		N
VC2111738	<u>i</u>	GREENHOUSE GARDEN CENTER		(89703)	YES	Y
T29014555		GREENHOUSE FABRICS INC		(27260-8707)	YES	N
T29014555	A	GREENHOUSE FABRICS INC		(27261-2101)	YES	N
T81014933		GREENHOUSE, LYNN MD		(89801)	YES	Р

Outcome example of a search for the vendor number, **PUR0001509** (using **Include Deleted and Inactives**):

			Vendor De	tail List		
Payment Hold Indicator Key: N - Processes as normal or active. P - Allows processing of any payment in progress but will n Y - Stops processing of any payment in progress and will n						
Vendor Number	Ind	Vendor Name	Alternate Name	Vendor Address	Deleted	Payment Hold
PUR0001509		HENRY SCHEIN INC		(11747-3834)		P
PUR0001509	Α	HENRY SCHEIN INC DBA	HENRY SCHEIN MATRX	HENRY SCHEIN MATRX (60055-0241)		N
PUR0001509	В	HENRY SCHEIN INC		(91109-7156)		N
PUR0001509		HENRY SCHEIN INC		MAIL ROUTE 150 (11747)	YES	N
PUR0001509	Α	HENRY SCHEIN INC		(60694)	YES	N
PUR0001509	С	HENRY SCHEIN INC		SULLIVAN SCHEIN DENTAL (84050)	YES	N
PUR0001509	D	HENRY SCHEIN INC		SULLIVAN SCHEIN SPECIAL MARKET (53227)	YES	N
PUR0001509	Е	HENRY SCHEIN INC		(60055-0563)	YES	N
PUR0001509	F	HENRY SCHEIN INC		(84088-1791)	YES	N

	Vendor Deta	il	
Vendor Number:	PUR0001509	Address Indicator:	
Vendor Type:	W9	Misc. Vendor Indicator:	N
		1099 Indicator:	N
Vendor Name:	HENRY SCHEIN INC	Taxpayer Id:	****6595
Alternate Name:		Payment Hold Indicator:	Р
Address:		EFT Status:	Α
	135 DURYEA RD	Single Check Requested:	N
City:	MELVILLE	Text Flag:	Y
State:	NY	Prevent Deletion:	N
Zip Code:	11747-3834	Establishment Date:	10/20/2004
		Last Action Date:	08/21/2014
Phone:	631/843-5500	Calendar YTD Amount:	\$.00
Comments:		Prior Calendar Year Amount:	\$15,362.68
Vendor Fax:	631/777-3596	Fiscal YTD Amount:	\$1,000.00
Email Address:	ADIL.HAQ@HENRYSCHEIN.COM	Prior Fiscal Year Amount:	\$30,329.86
631/84 631/77	3-5500 7-3596 HAQ@HENRYSCHEIN.COM	Establishment Date: Last Action Date: Calendar YTD Amount: Prior Calendar Year Amount: Fiscal YTD Amount: Prior Fiscal Year Amount:	10/20/2004 08/21/2014 \$.00 \$15,362.68 \$1,000.00

The **Vendor Detail** screen displays the following information:

Vendor Number - each vendor has a unique number tied to a name and address.

Address Indicator - letter designation if there if more than one remittance address for the vendor.

Vendor Type - indicates employees (EA or ET) or vendors who have sent vendor forms (W-9 or W-8).

Vendor Name - legal name of vendor.

Alternate Name - used for acronyms, DBAs etc.

Address - printed on the check.

Phone - vendor's phone number.

Comments - directs users to another vendor number if the vendor is on hold.

Vendor Fax - vendor's fax number.

Email Address - vendor's e-mail address.

Misc Vendor Indicator - Y indicates a "MISC XXX" vendor, allows users to enter a vendor name and address for one-time refunds.

1099 Indicator - Y or N indicates if we are required to report taxable income to the IRS.

Taxpayer ID - Federal ID or social security numbers, access to this information is limited.

Payment Hold Indicator - Y or P indicates the vendor is on hold.

EFT Status - A indicates the vendor will receive EFT payments.

Single Check Requested - Y indicates the vendor has requested to receive a single check for each payment made to them.

Text Flag - **Y** indicates there is information on the "VTXT" table in ADVANTAGE regarding this vendor.

Prevent Deletion - Y assures a vendor is never deleted.

Establishment Date - the date the vendor was entered on the vendor records.

Last Action Date - this can be any kind of action.

Calendar YTD Amount - amount paid in the current calendar year (January-December).
 Prior Calendar YTD Amount - amount paid in the prior calendar year (January-December).
 Fiscal YTD Amount - amount paid in the current fiscal year (July-June).
 Prior Fiscal YTD Amount - amount paid in the prior fiscal year (July-June).

Vendor Check List

We are going to select **agency 440** (Department of Corrections) and leave the default of **List by Check Number**. This will provide us with a list of checks for agency 440 for this vendor.

	Vendor Check List
Vendor Nur	nber: PUR0001509 Vendor Name: HENRY SCHEIN INC
	Agency Code 440 × (optional) Organization × (optional)
	List by Check Number
	OR
	O List by Check Date
ſ	From Date (mm/dd/yyyy)
1	To Date (mm/dd/vyyy)

A list of checks generated for this vendor is displayed in check number order including the check status, check amount, vendor name and check date.

		Vendor	endor Check List r Number: PUR000150 440 Organization: Al			
Check Number	Status	Check Amount	Vendor Name	Vendor Address	Ind	Check Date
AD00003853624	C	\$268.00	HENRY SCHEIN INC			11/30/2004
AD00003949197	C	\$1,948.54	HENRY SCHEIN INC			04/13/2005
AD00003952010	С	\$145.46	HENRY SCHEIN INC			04/18/2005
AD00004007936	С	\$270.98	HENRY SCHEIN INC			07/08/2005
AD00004075395	C	\$1,347.64	HENRY SCHEIN INC			09/20/2005
AD00004077750	C	\$1,057.82	HENRY SCHEIN INC			09/22/2005
AD00004406045	С	\$350.22	HENRY SCHEIN INC			12/06/2006
AD00005261353	С	\$1,478.78	HENRY SCHEIN INC			04/12/2010
AD00005264371	С	\$954.78	HENRY SCHEIN INC			04/15/2010
Return to Ve	ndor Sel	ection Screen Ret	turn to Agency/Org Selectio	n Screen Downloa	d the	Report

Vendor Voucher List

We are going to select **agency 440** (Department of Corrections). This will provide us with a list of payment vouchers processed for agency 440 for this vendor.

Vendor	Voucher List
Vendor Number: PUR0001509	Vendor Name: HENRY SCHEIN INC
Agency Code Organization	440 V (optional) V (optional)
Generate	Report Reset

A list of payment vouchers is then generated for this vendor and are displayed in voucher number order. The list includes the voucher number, voucher amount, check number, check status and voucher process date.

	Vendo	r Voucher List		
		mber: PUR00015 Organization: A		
Voucher Number	Voucher Amount	Check Number	Status	Voucher Process Date
PV44037060005410	\$268.00	AD00003853624	С	11/30/2004
PV44037060006183	\$1,242.81	AD00003949197	С	04/13/2005
PV44037060006184	\$705.73	AD00003949197	С	04/13/2005
PV44037060006225	\$145.46	AD00003952010	С	04/18/2005
PV44037060006714	\$270.98	AD00004007936	C	07/08/2005
PV44037060007125	\$1,347.64	AD00004075395	C	09/20/2005
PV44037060007152	\$1,057.82	AD00004077750	С	09/22/2005
PV44037060009480	\$350.22	AD00004406045	C	12/06/2006
PV44037060015486	\$1,478.78	AD00005261353	C	04/12/2010
PV44037060015535	\$954.78	AD00005264371	С	04/15/2010
Return to Vendor Selecti	on Screen Return to	Agency/Org Selection	on Scree	Download the Report

Vendor Document Inquiry

We are going to select **agency 440** (Department of Corrections). This will provide us with a list of documents processed for agency 440 for this vendor.

	r Document Inc	• •	•	•	SCH	EIN
Alternate Nam	ie:					
		1				
Agency Code	(Ex: 060)	440	(option	al)		
Budget FY	(Ex: 2009)		(optio	nal)		
From Date	(Ex: 01/01/2009)			(optio	onal)	
To Date	(Ex: 12/31/2009)			(optio	onal)	
Trans Code	(Ex: PV)		(optiona	d)		

The information provided is transactional information about our payment vouchers specifically in regards to this vendor for agency 440 (Department of Corrections). The information can also be downloaded to Excel.

			Ver	ldor	Document Inquiry	Report - Transaction I	Detail			
			Ven Vendor Alt	ernat	dget FY: ALL	9 Vendor Name: HENRY Agency: 440 Trans Code: ALL Date Range: ALL - ALL	SCHEIN IN	IC	G.	
Date	Budget FY	Agency	Budget Acct	Cat	Doc Number	Line Description	Object	Revenue	Amount	1099 Box
11/20/2004	2005	440	3706	04	PV44037060005410	PO#502634 11/09/04	7090		268.00	07
11/30/2004						10//////004	1020		200.00	0/
04/13/2005	2005	440	3706	29	PV44037060006183	PO#506427 3/30/05	7176		198.32	
04/13/2005			3706 3706	and some of the local division of the local						
No. of Concession, Name	2005	440		29 29	PV44037060006183	PO#506427 3/30/05	7176		198.32	
04/13/2005 04/13/2005 04/13/2005	2005 2005	440 440	3706	29 29	PV44037060006183 PV44037060006184	PO#506427 3/30/05 PO#506431 3/30/05	7176		198.32 35.64	06
04/13/2005 04/13/2005	2005 2005 2005	440 440 440	3706 3706	29 29 50 50	PV44037060006183 PV44037060006184 PV44037060006183	PO#506427 3/30/05 PO#506431 3/30/05 PO#506427 3/30/05	7176 7176 7184		198.32 35.64 1,044.49	06

VENDOR DOCUMENT INQUIRY

The **Vendor Document Inquiry** report displays accounting details for all documents processed for a specific vendor including the date of the payment voucher, budget fiscal year, agency, budget account, category, document number, line description, object code, revenue source, dollar amount and 1099 information.

We are going to search for vendor PUR0001509.

Vendor	Documen	nt Inquiry
• Create Re	eport ODo	ownload Report
(Enter either a Ver	ıdor Numbe	er or Vendor Name)
Vendor Number:	PUR000150	09
Vendor Name:		
Genera	ate Report	Reset

Searches can be viewed by Agency code, Budget Fiscal Year, Transaction Code and/or date range.

				Vendor Document In	quiry Vendor List		
		ormal	f any payment in progress but		to be made to this vendor number. o be made to this vendor number.		
1	Vendor Number	Ind	Vendor Name	Alternate Name	Vendor Address	Deleted	Payment Hold
	PUR0001509		HENRY SCHEIN INC		(11747-3834)		Р
1	PUR0001509	В	HENRY SCHEIN INC		(91109-7156)		N
I	PUR0001509	Α	HENRY SCHEIN INC DBA	HENRY SCHEIN MATRX	HENRY SCHEIN MATRX (60055-0241)		N
I	PUR0001509	E	HENRY SCHEIN INC		(60055-0563)	YES	N
I	PUR0001509	F	HENRY SCHEIN INC		(84088-1791)	YES	N
	PUR0001509	C	HENRY SCHEIN INC		SULLIVAN SCHEIN DENTAL (84050)	YES	N
	PUR0001509	D	HENRY SCHEIN INC		SULLIVAN SCHEIN SPECIAL MARKET (53227)	YES	N
	PUR0001509		HENRY SCHEIN INC		MAIL ROUTE 150 (11747)	YES	N
	PUR0001509	A	HENRY SCHEIN INC		(60694)	YES	N

Documents are listed in payment voucher order and can be downloaded to Excel. Document numbers are a hyperlink to the **Document History Inquiry** screen for that particular documents information.

DOCUMENT HISTORY INQUIRY

The **Document History Inquiry** displays the date of record, process date, budget fiscal year, vendor name and number (if applicable) and complete account coding for a document. This inquiry does not provide a check number or check status unless you are searching for the document history of an **AD** (Accounts Payable Warrant), **EF** (Electronic Funds Transfer) or **MW** (Manual Warrant).

Document history can be viewed on-line or downloaded to Excel.

Do	cument History	/ Inquiry	
• Crea	ate Report ODov	wnload Report	
Trans Code	(Ex: CX)		
Agency	(Ex: 083)	3	_
Document #	(Ex: AV000001	.084)	_

- Select Create Report or Download Report.
- Enter Trans Code.
- Enter three-digit **Agency** code.
- Enter up to an eleven-character document number. The document number must be exact.
- Select Generate Report.

Transaction Codes

The Trans Code or Transaction Code requires a two-character document code.

- AD Accounts Payable Warrant
- **AP** Appropriation Document/Work Program
- **CR** Cash Receipt
- CX Check Cancellation
- EF Electronic Funds Transfer (Direct Deposit)

JV – Journal Voucher (JVR), Decentralized Journal Voucher (JVD) or Restricted Journal Voucher (JVR)

- NF Non-sufficient Funds
- PC Centralized Purchase Order

- **PD** Quick Decentralized Purchase Order (PDQ)
- PG Price Agreement
- **PO** Purchase Order
- PV Payment Voucher (PV), Easy Payment Voucher (PVE)
- **RB** Revenue Budget
- \mathbf{RC} Receiver
- RE Receivable
- **RM** Receivable Credit Memo
- RX Commodity Requisition (RX) or Quick Requisition (RXQ)
- WO Write-off

We will search for document number PV 440 3706000042:

• Crea	te Report ODownloa	ad Report
		DV
Frans Code	(Ex: CX)	PV
Agency	(Ex: 083)	440
Document #	(Ex: AV000001084)	37060000042

To search for Accounts Payable Warrants: Use AD for the Trans Code, 000 for the Agency number and 0000XXXXXXX for the document number: AD 000 0000XXXXXXX

To search for Electronic Transfers: Use **EF** for the Trans Code, 000 for the Agency number and 0000XXXXXXX for the document number: **EF 000 0000XXXXXXX**

The Document History Inquiry screen below is the result of our search.

								History		uiry 37060000042			
Back					Torboca	inc.i.				10000042			2
Record	Date	Process Date	BFY A	cct Per	Vei	1dor/	Provi	der					
12/27/2	2001	12/27/2001	2002 0	06/2002	T81081318	HEN	NRY S	CHEIN I	NC				
Acct		[1			_			Dat				
Type	Fund	Agy/Org/Sub	Appr	Job #	BS/Obj/Rev	Sub	Func	Activity	Cat	Ref Doc/Line	Line #/Desc	Comments/Invoice	Amount
02	101	440-5903			2000	\square					01	6048303-01	-\$149.16
22	101	440-5903	370604	4	7094						01	6048303-01	\$149.16
												Total Amount	\$.00

This document contains:

- Voucher Number
- **Record Date** The date entered on the document or the date the document was created in ADVANTAGE.
- **Process Date** The date the document went through the nightly cycle in ADVANTAGE.

As well as the budget fiscal year, the account period, the vendor number and the vendor name and the account coding.

Note: If you click on the link in blue at the top of the **Document History Inquiry** screen, DAWN will toggle directly to **Document Cross Reference** for the same document number.

DOCUMENT CROSS REFERENCE

Trans Code	(Ex: CX)		(optional)
Agency	(Ex: 083)		(optional)
Document #	(Ex: AV000001084)	can be c	(optional wild card search
Vendor #	(Ex: T80992449)		(optional

Enter one or more of the following fields:

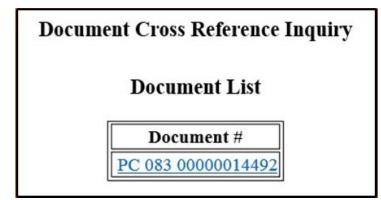
- Enter Trans Code.
- Enter three-digit Agency code.
- Enter up to an eleven-character document number. The document number can be a wild-card search.
- Enter a **Vendor** number.
- Select Generate Report.

We will search for document number PC 083 0000014492:

Trans Code	(Ex: CX)	PC	(optio	nal)
Agency	(Ex: 083)	083	(optio	onal)
Document #	(Ex: AV000001084))14492 e a wild ca	(optional) and search
Vendor #	(Ex: T80992449)			(optional)

Searching by vendor number will return hyperlinks to all documents associated with that vendor number.

To view related documents, you would select the document number hyperlink.



Displayed is the document list in the **Document Cross Reference Inquiry** screen for **PC 083 00000014492**. The hyperlink will toggle back to **Document History Inquiry** for information regarding the same document number.

	Document Cross Reference Inquiry											
Docus												
R	PC 083 000 Referenced Document #	Acceptance Date	EFERS T Fyr/ Fmo	O the follow	wing Documen Vendor/ Provider #	ts: Action	Closed Date					
R	AD 000 02444667	08/07/2000	2001/02	\$1,299.00	PUR0000963							
R	PC 083 00000014492	07/19/2000	2000/13	\$1,299.00	PUR0000963	E	08/07/2000					
R	PV 083 AV000011090	08/07/2000	2000/13	\$1,299.00	PUR0000963	E	08/07/2000					
1000	RC 083 0000008240	08/04/2000		\$1,299.00	PUR0000963	E						
R	ALC YOU DEDUCTION IN											
R	RX 020 T106705	07/13/2000	2000/13	\$1,299.00	PUR0000963	E	07/19/2000					

The **Document Cross Reference** screen here populated after selecting the hyperlink to **PV 440 37060000042** from the document list.

The hyperlinks are links to other areas within the Data Warehouse. Single-click a link to receive more information on a document.

There are several related documents to **PC 083 0000014492**. They are listed alphabetically on the table above, but listed below in order of processing.

- 1. **Requisition -** RX 020 T106705, submitted by the agency.
- 2. Purchase Order PC 083 00000014492, created by State Purchasing.
- 3. Vendor Invoice VI 003 088, entered by State Purchasing.
- 4. Receiver RC 083 000008240, entered by the Agency.
- 5. Payment Voucher PV 083 AV000011090, created by the system.
- 6. **Check -** AD 000 00002444667, created by the system.

In this example we will search for document **PV 440 3706000004%** (the % represents the last number which will be a wildcard search.

Trans Code	(Ex: CX)	PV	(optio	nal)
Agency	(Ex: 083)	440	(optio	onal)
Document #	(Ex: AV000001084)		00004% ne a wild ci	(optional) ard search
Vendor #	(Ex: T80992449)			(optional)

The outcome listed all documents that started out with **PV 440 3706000004**. The user may select the hyperlink to the document which they need to access.



The **Document Cross Reference** screen below populated after selecting the hyperlink to **PV 440 37060000042** from the document list.

Related documents are listed in alphabetical order. Select the hyperlink at the top to toggle to **Document History Inquiry** for **PV 440 37060000042**. Select the other hyperlinks to go to information for those related documents.

		STATI Office of t	E OF NE he State		ller	
ch	. I 0	Document C	ross Refe	rence In	quiry	
DTO) this Document					
R	PV 440 37060 Referenced Document #	Acceptance Date			owing Docum Vendor/ Provider #	Closed Date
	<u>PV 440 37060</u> Referenced	Acceptance	Fyr/Fmo	Amount	Vendor/	Closed Date
R	PV 440 37060 Referenced Document #	Acceptance Date 12/27/2001	Fyr/Fmo 2002/06	Amount \$149.16	Vendor/ Provider #	Closed Date 12/27/2001

DOWNLOAD VENDOR FILE

The **Download Vendor File** inquiry downloads all active vendors listed in the vendor file.

This report will download all active vendors statewide so it is quite lengthy.

Users can select either **Create Text Download** or **Create Comma Delimited Download**. Examples of both are on the next page.

	STATE OF NEVADA
	Office of the State Controller
	Download Vendor File
	O Create Text Download O Create Comma Delimited Download
*** This '	Will Download All Active Vendors ***
	Note: Effective January 26, 2004
The vendor download file will be exp	banded to include additional fields. Please review System Status on the DAWN homepage for more information.

The report below was the result using the **Create Text Download** option:

D03000009	ATTORNEY GENERAL REVOLVING	FUND	HERCES MEMORIAL BLDG	CARSON CITY	NV89701	01151999*****0022
D03032000	PRIVATE INVESTIGATORS	LICENSING BOARD	704 W NYE LN STE 203	CARSON CITY	NV89703-1572	01092010*****0022
D04000000	SECRETARY OF STATE		101 N CARSON ST 3	CARSON CITY	NV89701-4786	01151999*****0022
D04000001	SECRETARY OF STATE	PETTY CASH % VICKI MCCORMICK	101 N CARSON ST 3	CARSON CITY	NV89701-4786	02222014****0022
D08200007	MAIL ROOM		720 E FIFTH ST	CARSON CITY	NV89701-5079	01151999*****0022
D08400000	MOTOR POOL DIVISION		750 E KING ST	CARSON CITY	NV89701	01151999*****0022
D10102000	NCOT-NEVADA MAGAZINE		401 N CARSON ST	CARSON CITY	NV89701	01151999*****0022
D13000000	DEPARTMENT OF TAXATION		1550 E COLLEGE PKWY STE 115	CARSON CITY	NV89706	09032010*****0022
D13000001	DEPARTMENT OF TAXATION	PETTY CASH % MARY PATTON	555 E WASHINGTON AVE STE 1300	LAS VEGAS	NV89101	01092010*****0022
D13000004	DEPT OF TAXATION	PETTY CASH&CHRYSTAL OSTRANDER	1550 COLLEGE PKWY STE 115	CARSON CITY	NV89706-7937	07202007*****0022
D13000007	DEPT OF TAXATION	PETTY CASH ACCT %DEBRA TOOMBS	4600 KIETZKE IN BLDG L RM 235	RENO	NV89502	01151999*****0022
D13000008	DEPT OF TAXATION PETTY CASH	ACCT % EDNA BONILLA	2550 PASEO VERDE PKWY STE 180	HENDERSON	NV89074	02212004****0022

The report below was the result using the Create Comma Delimited Download option:

D03000009	ATTORNEY GENERAL REVOLVING	FUND	HEROES MEMORIAL BLDG	CARSON CITY	NV	89701
D03032000	PRIVATE INVESTIGATORS	LICENSING BOARD	704 W NYE LN STE 203	CARSON CITY	NV	89703-1572
D04000000	SECRETARY OF STATE		101 N CARSON ST 3	CARSON CITY	NV	89701-4786
D04000001	SECRETARY OF STATE	PETTY CASH % VICKI MCCORMICK	101 N CARSON ST 3	CARSON CITY	NV	89701-4786
D08200007	MAILROOM		720 E FIFTH ST	CARSON CITY	NV	89701-5079
D08400000	MOTOR POOL DIVISION		750 E KING ST	CARSON CITY	NV	89701
D10102000	NCOT-NEVADA MAGAZINE		401 N CARSON ST	CARSON CITY	NV	89701
D13000000	DEPARTMENT OF TAXATION		1550 E COLLEGE PKWY STE 115	CARSON CITY	NV	89706
D13000001	DEPARTMENT OF TAXATION	PETTY CASH % MARY PATTON	555 E WASHINGTON AVE STE 1300	LAS VEGAS	NV	89101
D13000004	DEPT OF TAXATION	PETTY CASH%CHRYSTAL OSTRANDER	1550 COLLEGE PKWY STE 115	CARSON CITY	NV	89706-7937
D13000007	DEPT OF TAXATION	PETTY CASH ACCT % DEBRA TOOMBS	4600 KIETZKE LN BLDG L RM 235	RENO	NV	89502

DOWNLOAD CHECK VOUCHER FILE

Download Check Voucher File downloads a list of checks for a specified agency for a specified period of time. If you need to look up check numbers for multiple payment vouchers, this is one place to do so.

Select Create Text Download or Create Comma Delimited Download or Create Line Number Download (Text).

- Enter Agency Code.
- Enter **Organization** (optional).
- Enter Check From Date using format displayed.
- Enter Check To Date using format displayed.
- Select Generate Download.

	ck Voucher by Dat			
Create Text Download Create	Comma Delimited Do	ownload OCr	eate Line Nu	mber Download (Tex
Agency Co	de (Ex: 060)	060		
Organizati	on (Ex: 0000)		(optional)	
Check Fro	m Date (Ex: 01/01/2	002) 06/01/201	5	
Check To l	Date (Ex: 01/01/20	002) 06/15/201	5 ×	
	2			
	Generate Download	Reset		N

The following examples are the outcome of searching for checks for **agency #060**, the State Controller's Office from June 1st through June 15th, 2015.

The report below was the result using the Create Comma Delimited Download option:

3097400	6/10/2015	P∨060KT000004349	MISC 060		71.50
9624973	6/1/2015	P∨060KT000004341	PUR0001595	А	1,020.00
9624973	6/1/2015	P∨060KT000004341	PUR0001595	А	939.00
9624973	6/1/2015	P∨060KT000004341	PUR0001595	А	1,146.00
9626430	6/3/2015	P∨060KT000004342	56139		34.50
9626430	6/3/2015	P∨060KT000004342	56139		12.00
9627188	6/4/2015	P∨060KT000004343	37599		18.98

Users may also obtain a list of warrants or EFT payments from Vista Plus Reports by selecting the **ECHK-Accounts Payable Advice Register** or the **EFN1-EFT Scheduled Payments Reports** which are in a more user friendly format.

Example of ECHK-Accounts Payable Advice Register:

REPORT ID: ACHK		OFFICE OF THI CHECK REGISTEN	OF NEVADA S STATE CONTROLI R BY CHECK CATE(RITTEN 07/27/20)	GORY		PAGE: 3 RUN DATE: 07/27/2016 RUN TIME: 18:28:19
	RETARY OF STATE NSACTION CODE: AD BANK: 01	WELLS FARGO		1	BANK ACCOUNT 400010103	30
CHECK NUMBER	VENDOR NAME	VENDOR CODE	VOUCHER NUMBER	VOUCHER DATE	VENDOR INVOICE	PAYMENT AMOUNT
				TOTAL FOR	CHECK:	20.00
00003196850	MASERGY CLOUD COMMUNICATIONS	MISC 040	040RF000014528	07 22 16 TOTAL FOR	CHECK:	75.00 75.00
00003196851	MOORE, TRAVIS	MISC 040	040RF000014527	07 22 16 TOTAL FOR	CHECK:	100.00 100.00
00003196852	NATIONAL DIAPER BANK NETWORK	MISC 040	040RF000014539	07 27 16 TOTAL FOR	CHECK:	50.00 50.00
00003196853	PEPPER JAY PRODUCTION LLC	MISC 040	040RF000014513	07 11 16 TOTAL FOR	CHECK:	750.00 750.00
00003196854	REYNOLDS INTERNATIONAL LLC	MISC 040	040RF000014521	07 13 16 TOTAL FOR	CHECK:	150.00 150.00
00003196855	RODRIGUEZ, ALLYSON M	MISC 040	040RF000014536	07 27 16 TOTAL FOR	CHECK:	175.00 175.00
00003196856	SCHULTZ, FRANK H	MISC 040	040RF000014526	07 22 16 TOTAL FOR	CHECK:	75.00 75.00

Example of EFN1-EFT Scheduled Payments Reports:

EPORT ID: E0 082-00-		VOUCHER PA	OFFICE OF THI YMENT ELECTRO	STATE CONTROL: DNIC FUNDS TRAN:		PAGE: 11 RUN DATE: 07/27/2016 RUN TIME: 18:28:20
	TRANSA	CTION CODE: EF BANK: 01 T	WELLS FARGO		BANK ACCOUNT	4000101030
ADVICE NUMBER	EMAIL	VENDOR NAME	VENDOR CODE	VOUCHER NUMBER	VOUCHER VENDOR DATE INVOICE	PAYMENT AMOUNT
00009863785	Y	AUTOMATED TEMPERATURE CONTROLS	PUR0003825	08200001512278	07 22 16 1ST QTR FY16 3RD QTR FY15 4TH QTR FY15 TOTAL FOR CHECK:	0.50 0.01 0.24 0.75
00009863786	Y	NELSON ELECTRIC COMPANY INC	PUR0004455	08200001512446	07 22 16 1ST QTR FY16 2ND QTR 2015 3RD QTR FY15 4TH QTR FY15 TOTAL FOR CHECK:	5.76 5.76 4.82 4.80 21.14
00009863787	Y	OTIS ELEVATOR COMPANY	PUR0005666B	08286000005868	07 21 16 SAL06082 SAL06082A SAL06082B SAL06082C SAL06082D SAL32872005 TOTAL FOR CHECK:	2,105.00 510.00 1,263.00 319.25 340.00 3,001.00 7,538.25
00009863788	Y	CUSTOM HOMES BY CHATEAU LLC	T27032615 A	08200001512296	07 22 16 3RD QTR FY15 4TH QTR FY15 TOTAL FOR CHECK:	0.01 0.01 0.02
00009863789	Y	CONTRACT FLOORING & INTERIOR	T27032773	08200001512920	07 26 16 1ST QTR FY16 4TH QTR FY15 TOTAL FOR CHECK:	0.19 0.16 0.35

SINGLE AUDIT AWARD TRANSACTION DETAIL

This report displays the revenue and expenditure totals of all transactions for each grant coded to an agency.

Single Audit Award Transaction Detail
• Create Report O Download Report
Select a Fiscal Year 2016 V
Agency (Ex: 550) 550
Submit Reset

- Select a fiscal year. The default selection will be the current fiscal year.
- Enter an agency number in the **Agency** field. This example is using **agency #550**.
- Select Submit.

This example searched for agency 550, Department of Agriculture.

	Single Audit Award Transaction Detail									
	Fiscal Year: 2015 Agency: 550									
H	Award Number	CFDA Number	Start Date	End Date	Award Amount	Auto Number	Manual Update			
	04-8576-0836-CA	10.025	04/01/04	03/31/16	4,941,618.00	1669				
ľ	11-DG-11046000-603	10.680	05/12/11	09/30/14	.00	4973				
I	11-DG-11046000-614	10.664	07/05/11	09/30/14	185,000.00	5658				
I	11-DG-11046000-614	10.680	06/29/11	09/30/14	85,000.00	6450				
	<u>12-25-A-5433</u>	10.163	04/01/11	04/01/16	259,627.50	6462				

The agencies award selection screen should display every award/grant that is currently with that agency.

Click on the award number to obtain a list of transactions under that grant.

- Award Number The grant award number.
- CFDA Number This will be the program name as listed in the Catalog of Federal Domestic Assistance.
- Start Date Represents the start date of the grant.
- End Date Represents the end date of the grant.
- Award Amount The total amount of the grant award.

- Auto Number Internal information for the Controller's Office only.
- **Manual Update** Internal information for the Controller's Office only.

Transaction detail will be listed in order by budget account and then by general ledger number. To view individual transactions, click on the hyperlink under the Document Number column and you will then be able to view the Document History Inquiry for that individual transaction. The example below displays award number **04-8576-0836-CA**.

			Fiscal Year: .	2015 Agency:	550 Award N	umber: 04-857	5-0836-CA		
Budget Acct	GL	Receipt	Transfer In	Expenditure	Pay Recipient	Transfer Out	Document Number	Job Number	Acceptanc Date
4552	5100	.00	.00	1,317.89	.00	.00	JV 550 CNT5021090	10025MC3	07/31/14
	5200	.00	.00	41.80	.00	.00	JV 550 CNT5021090	10025MC3	07/31/14
	5300	.00	.00	118.86	.00	.00	JV 550 CNT5021090	10025MC3	07/31/14
	5640	.00	.00	133.60	00	.00	JV 550 CNT5021090	10025MC3	07/31/14
	5750	.00	.00	34.92	.00	.00	JV 550 CNT5021090	10025MC3	07/31/14
	5800	.00	.00	1.60	.00	.00	JV 550 CNT5021090	10025MC3	07/31/14
(5840	.00	.00	21.36	.00	.00	JV 550 CNT5021090	10025MC3	07/31/14
	Constanting in	Receipt	Transfer In	Expenditure	Pay Recipient	Transfer Out			
Totals for Bud	get Acct: 4552	0.00	0.00	1,670.03	0.00	0.00			
4556	6100	.00	.00	798.44	.00	.00	PV 550 AGR00052786	10025MC3	07/21/14
1	6150	.00	.00	406.00	.00	.00	PV 550 AGR00052618	10025MC3	07/15/14
	6200	.00	.00	110.10	.00	.00	PV 550 AGR00052768	10025MC3	07/18/14
	6200	.00	.00	106.23	.00	.00	PV 550 AGR00052769	10025MC3	07/18/14
	6200	.00	.00	106.23	.00	.00	PV 550 AGR00052770	10025MC3	07/18/14
	6200	.00	.00	387.96	.00	.00	PV 550 AGR00052872	10025MC3	07/24/14
	6200	.00	.00	597.49	.00	.00	PV 550 AGR00052874	10025MC3	07/24/14
	6200	.00	.00	357.11	.00	.00	PV 550 AGR00052875	10025MC3	07/24/14
	7153	.00	.00	355.11	.00	.00	PV 550 AGR00052846	10025MC3	07/24/14
	7291	.00	.00	636.99	.00	.00	PV 550 AGR00052435	10025MC3	07/07/14
	7291	.00	.00	347.40	.00	.00	PV 550 AGR00052894	10025MC3	07/31/14
	7302	.00	.00	400.00	.00	.00	PV 550 AGR00052355	10025MC3	07/02/14
	7980	.00	.00	21.38	.00	.00	PV 550 AGR00052677	10025MC3	07/18/14
		Receipt	Transfer In	Expenditure	Pay Recipient	Transfer Out			
Totals for Bud	get Acct: 4556	0.00	0.00	4,630.44	0.00	0.00			

BUDGET STATUS REPORT

The **Budget Status Report** displays the revenue and expenditure totals of all transactions coded to a specific budget account.

	dget Statu			
(Enter either a Bu	idget Accou	nt or A	Agency o	r Fund)
Fiscal Yes	ar (Ex:	1999)	2015	
Budget A	ccount (Ex:	1130)	4660	
Agency	(Ex:	060)		
Fund	(Ex:	101)		
10.000				
Gen	erate Report	R	eset	

Agency or Fund. In this example we will view budget account 4660.

• Select Generate Report.

• Select **Fiscal Year**. Use **2015**. This field will default to the current fiscal year.

• Enter either a Budget Account or

Summary Budget Status Report

Summary Budget Status Report							
Fiscal Year: 2015							
Fund: 201 HI	GHWAY FUND		Agency: 800	DEPARTMENT	OF TRANSPORTATION		
Budget Account: 4660 TR	ANSPORTATION ADMINIS	TRATION Or	ganization: 0000	DEPARTMENT	OF TRANSPORTATION		
					8		
		YTD Actual	Work Program	Difference			
	Total Receipts/Funding	600,487,470.57	657,914,389.00	-57,426,918.43			
	Total Expenditures	519,631,912.86					
	Total Encumbrances	8,528,173.72					
	Total Pre-encumbrances	2,125,576.65					
	Total Obligations	530,285,663.23	657,914,389.00	127,628,725.77			
	Realized Funding Available	70,201,807.34					
G	et Information About Receip	ts/Funding <u>C</u>	Get Information	About Obligatio	<u>ns</u>		

Summary Budget Status Report

- Total Receipts/Funding Revenue received to date.
- **Total Expenditures** an outflow or other use of assets or incurring of liabilities (or a combination of both) from delivering or producing goods, rendering services or carrying out other activities that constitute the entity's ongoing major or central operations.
- Total Pre-Encumbrances and Encumbrances An obligation in the form of a purchase order, contract or salary commitment, for which an estimated amount has been reserved but the actual goods or services have not yet been received.
- **Total Obligations** The total combined amount of the expenditures, encumbrances and pre-encumbrances.

п

- Realized Funding Available The money available to an agency to spend.
- **YTD Actual** The money received to date and expenditures to date by an agency.
- Work Program The money authorized by the legislature for an agency to spend or receive.
- **Difference** may not be the total funds available, especially if the agency depends on grants and fees.

Get Information About Receipts/Funding

This screen displays each revenue GL (listed under the Code heading) applicable to the budget account which is being queried. This example is selecting **revenue source code #3893**.

	Budget Status Report - Receipts/Funding								
Fiscal Year: 2015	5								
Fund: 201	HIGHWAY FUND	Agency	: 800 DEPART	MENT OF TRAN	NSPORTATION				
Budget Account: 4660 TRANSPORTATION ADMINISTRATION Organization: 0000 DEPARTMENT OF TRANSPORTATION									
	(r)r								
	YTD Act	al Work Prog	ram Difference	e					
	Total Receipts/Funding 600,487,47	0.57 657,914,38	9.00 -57,426,918	.43					
	1 								
Code	Description	YTD Actual	Work Program	Difference					
<u>42</u>	APPROPRIATIONS	313,544,258.00	313,544,258.00	.00					
<u>47</u>	BEGINNING CASH	625,867.00	625,867.00	.00					
3401	FEDERAL AID	282,092,654.05	337,623,852.00	-55,531,197.95					
3722	MISCELLANEOUS PROGRAM FEES	144,176.50	253,690.00	-109,513.50					
3893	LICENSE PLATE CHARGE	2,737.08	50,000.00	-47,262.92					
4021	MISCELLANEOUS SALES	-303.34	441,485.00	-441,788.34					

Receipts/Funding Date Ranges

Budget Status Report - Select D	ate Range for Transaction Detail
Fund: 201 HIGHWAY FUND Budget Acct: 4660 TRANSPORTATION ADMINISTRATION Code: 3893 LICENSE PLATE CHARGE	Agency: 800 DEPARTMENT OF TRANSPORTATION Organization: 0000 DEPARTMENT OF TRANSPORTATION
From Date: 07/01/2014	
Get TRANSACTION Deta Get WORK PROGRAM D	il for Selected Revenue etail for Selected Revenue
Generate Rep	ort Reset

- Enter a **Date Range**. The **To Date** field defaults to the current date however, the date can be changed. The example is using dates **07/01/14 thru 06/25/15**.
- Select Get TRANSACTION Detail for Selected Revenue Source or Get WORK PROGRAM Detail for Selected Revenue.
- Select Generate Report.

Receipts/Funding Date Ranges - Transactions

The report displays each revenue transaction posted to the queried budget in the specified time period. Transactions listed are hyperlinks to the document in **Document History Inquiry**.

Budget Status Report - Transaction	ı Detail for	Selected	d Revenue Sourc
Fiscal Year: 2015		FYTD A	mount: 2,737.08
Fund: 201 HIGHWAY F	UND		
Budget Account: 4660 TRANSPORT	ATION AD	MINISTR	ATION
Revenue Source: 3893 LICENSE PL	ATE CHARG	GΕ	
Doc Number	Date	Amount]
JV 810 6180011440	01/20/2015	1,000.00	
JV 810 6180011463	04/15/2015	1,737.08	
	Total:	2,737.08	
	Total:	2,737.08	

Receipts/Funding Date Ranges – Work Programs

The report displays each work program (RBs) posted to the queried budget in the specified time period. Transactions listed are hyperlinks to the document in **Document History Inquiry**.

Budget Status Report - Work Program Detail for Selected Revenue Source								
Fiscal Year: 2015		FYTD Amount: 50,000.00						
Fund: 201 HIGHWAY	FUND							
Budget Account: 4660 TRANSPOR	TATION A	DMINISTRATION						
Revenue Source: 3893 LICENSE P	LATE CHAI	RGE						
Transaction From: 07/01/20		0						
Doc Number	Date	Amount						
RB 800 C31237	10/23/2014	50,000.00						
	Total: 50,000.00							
Return to Selection Screen Download the Report								

Summary Budget Status Report

	Summary Budget Status Report								
Fiscal Year: 2015									
Fund: 201 HI	GHWAY FUND		Agency: 800	DEPARTMENT	OF TRANSPORTA	TION			
Budget Account: 4660 TR	ANSPORTATION ADMINIS	TRATION Or	ganization: 0000	DEPARTMENT	OF TRANSPORTA	TION			
		YTD Actual	Work Program	Difference					
	Total Receipts/Funding	600,487,470.57	657,914,389.00	-57,426,918.43					
	Total Expenditures	519,631,912.86							
	Total Encumbrances	8,528,173.72							
	Total Pre-encumbrances	2,125,576.65							
	Total Obligations	530,285,663.23	657,914,389.00	127,628,725.77					
	Realized Funding Available	70,201,807.34							
G	Get Information About Receipts/Funding Get Information About Obligations								

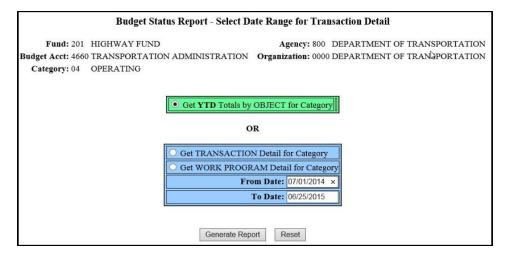
Get Information About Obligations

This screen displays each expenditure category application to the specific budget account which is being queried. We are selecting **category #04**.

Budget Status Report - Obligations												
Fiscal Year: 2015												
Fund: 201 HIGHWAY FUND Agency: 800 DEPARTMENT OF TRANSPORTATION												
Budget Account: 4660 TRANSPORTATION ADMINISTRATION Organization: 0000 DEPARTMENT OF TRANSPORTATION												
				YTD Actual	Work Program	Difference	1					
Total I			Expenditures	519,631,912.86		Difference						
			cumbrances	8,528,173.72								
			icumbrances	2,125,576.65								
					657,914,389.00	127 628 725 77						
		1014	I Obligations	550,205,005.25	057,914,509.00	127,020,723.77						
Category	Description		Expended	Encumbered	Pre- encumbered	Obligated	Work Program	Difference				
01	PERSONNEL SERV	ICES	110,895,302.4	18 .00	.00	110,895,302.48	130,064,329.00	19,169,026.				
02	OUT OF STATE TR	AVEL	67,654.4	.00	.00	67,654.46	89,418.00	21,763.				
03	IN STATE TRAVEI		1,573,964.2	.00	.00	1,573,964.28	2,108,414.00	534,449.7				
04	OPERATING		43,569,967.3	1,153,383.20	83,684.00	44,807,034.51	54,783,157.00	9,976,122.4				
05	EQUIPMENT		4,622,035.0	5 7,165,576.35	5 2,041,892.65	13,829,504.05	14,671,591.00	842,086.9				
06	BLDGS/IMPRV		340,949,033.6	57 174,464.17	7 .00	341,123,497.84	416,278,432.00	75,154,934.1				
09	O/S INSP AND TRI	IG TRAVEL	64,066.0	.00	.00	64,066.06	75,133.00	11,066.9				
10	HONOR CAMP PA	WIENT	830,397.1	.4 .00	.00	830,397.14	1,106,312.00	275,914.8				

Select Date Range for Transaction Detail

View detail reports by **YTD (Year to Date) Totals by Object** (Expenditure GL), **Transaction Detail** or by **Work Program** for the category.



Get YTD Totals by OBJECT for Category

Budget Status Report - Totals by Object for Selected Category												
Fiscal Year: 2015												
General Fund: 201 HIGHWAY FUND												
Budget Account: 4660 TRANSPORTATION ADMINISTRATION												
		Code	Code Description	Expended	F	Encumbered	Pre-enc	umber	red	Obligated		
		04	OPERATING	43,569,967.31		1,153,383.20	5	3,684	.00	44,807,034.51		
Object		Object Description				Expended	Encum	bered	Pre	e-encumbered	Obligated	
7021	OFFI	OFFICE SUPPLIES				211,498.46		.00		.00	211,498.46	
7023	FIRST AID & SAFETY					98,926.59		.00		.00	98,926.59	
7024	SHOP & MAINTENANCE SUPPLIES					1,829,987.90	9,7	75.00		.00	1,839,762.90	
7025	PROTECTIVE CLOTHING					168,787.55		.00	.00		168,787.55	
7026	REPI	REPRODUCTION SUPPLIES				120.76		.00		.00	120.76	
7027	CELI	CELLULAR PHONES				57,131.83	15,7	89.64	.00		72,921.47	
7028	RAD	RADIO CELL & TELEPHONE PARTS				149,131.11	44,3	51.50		.00	193,482.61	
<u>702D</u>	BOOKS,MANUALS & REFERENCE			Ĩ	26,957.21		.00		.00	26,957.21		
7032	FREI	FREIGHT CHARGES - B				.00		.00		.00	.00	
7041	PRINTING-OUTSIDE SOURCES					173,133.25		.00		.00	173,133.25	

Get TRANSACTION Detail for Category

		Bud	get Status Report	- Transacti	on De	etail for Selected Cat	egory	
		Fis	cal Year: 2015		Fisc	al YTD Obligated: 44,8	07,034.51	
			Fund: 201 HIG	HWAY FUNI)			
		Budget	Account: 4660 TRA	NSPORTATI	ON A	DMINISTRATION		
		0	Category: 04 OPE	RATING			4	->
			Tre	insaction Det	ail Dai	te Dange		
				: 07/01/2014		0		
			1101		-01			
Doc Number	Date	Object	Object Description	Amount	Acct Type	Ref Doc Number	Vendor Number	Vendor Name
RX 083 NDEQ015301	07/16/2014	7024	SHP&MNT SPLY	8,206.30	20		NDOTPURCH	NDOT Data Interchange Vendor
RX 083 NDEQ015303	07/17/2014	7024	SHP&MNT SPLY	8,946.60	20		NDOTPURCH	NDOT Data Interchange Vendor
PC 083 00000063018	07/24/2014	7024	SHP&MNT SPLY	-8,946.60	20	RX083NDEQ015303	PUR0005226 B	INTERWEST SAFETY SUPPLY INC
PC 083 00000063056	08/04/2014	7024	SHP&MNT SPLY	-8,206.30	20	RX083NDEQ015301	PUR0000973	HD SUPPLY WATERWORKS LTD
<u>RX 083</u> NDEQ014397A	08/14/2014	7024	SHP&MNT SPLY	34,248.24	20		NDOTPURCH	NDOT Data Interchange Vendor
RX 083 NDEQ014398A	08/14/2014	7024	SHP&MNT SPLY	12,247.60	20		NDOTPURCH	NDOT Data Interchange Vendor

Get WORK PROGRAM Detail for Category

Budget Status R	Report - Work	Program I	Detail for Se	lected Category
Fiscal Year: 201	5		FYTD Amou	nt: 54,783,157.00
Fund: 201	HIGHWAY FU	JND		
Budget Acct: 466	0 TRANSPORTA	ATION ADM	MINISTRATIO	DN
Category: 04	OPERATING			
	From: 07/01/2 Doc Number	n Detail Dat 2014 To: (Date	Amount]
	AP 800 C30189	08/28/2014	1,500,000.00	
	AP 800 C31464	12/09/2014	316,510.00	
	AP 800 C31714	12/23/2014	-10,000.00	
		Total:	1,806,510.00	
I	Return to Selection S	Screen Down	nload the Repor	<u>t</u>

The Budget Status Report from Vista Plus

The **Budget Status Report** is also available from Vista Plus Reports in a more user-friendly format and is a snap shot of a week at a time.

REPORT	'ID: RSW001 'NAME: RSW001 WATE: 02/24/2018 TO DATE: 02/2	28/2018	*		OF NEVADA ** IATUS REPORT			PAGE: 2,3 RUN DATE: 02/28/20 RUN TIME: 18:27:50
FUND			A STRATION O			TMENT OF TRANSPO TMENT OF TRANSPO		
ACCT	FUNDING DESCRIPTION	DOCU	MENT NUMBER	DATE	CURRENT	YEAR TO DATE	WORK PROGRAM	DIFFERENCE
42 42	2507 HIGHWAY FD AUTHORIZATION	AP 800	OP000005002	06/23/17	329,443,828.00	329,443,828.00	329,443,828.00	
42 42	2507 HIGHWAY FD AUTHORIZATION 2507 HWY FUND AUTHORIZATION 2507 HWY FUND AUTHORIZATION 2507-HW FUND AUTH 2507-HWY FUND AUTH 2507-HWY FUND AUTH NRS 353.220 2507-HWY FUND AUTHORIZATION 2511-BAL FWD FROM PREV YEAR	AP 800 AP 800	C42297 C42233	02/12/18 02/26/18	110,000,000.00 3,187,539.00	109,959,292.00 3,187,539.00	109,959,292.00 3,187,539.00	
42 42	2507-HWY FUND AUTH 2507-HWY FUND AUTH NRS 353.220	AP 800 AP 800	C42374 C41772	01/24/18	-4,500.00 531,759.00	-4,500.00 531,759.00	-4,500.00 531,759.00	
42 47	2511-BAL FWD FROM PREV YEAR	AP 800 AP 800	C41495	09/14/17	570,638.00	570,638.00	570,638.00	
REV	DESCRIPTION	DOCUI	MENT NUMBER	DATE	CURRENT	YEAR TO DATE	WORK PROGRAM	DIFFERENCE
2722	FEDERAL AID MISCELLANEOUS PROGRAM FEES					184,865,459.83	368,272,247.00 273,550.00	
3893	MIGCELLAREOUS FROGRAM FEES MISCELLANEOUS SALES MISCELLANEOUS SALES MISCELLANEOUS SALES MISCELLANEOUS SALES MISCELLANEOUS SALES SALE OF OIL AND GAS SALE OF OIL AND GAS SA					2,555.67	8,000.00	
4021	MISCELLANEOUS SALES	CR 800	00008184786	02/26/18	2,025.00			
4021	MISCELLANEOUS SALES	CR 800	00008184787	02/27/18	60.00			
4021	MISCELLANEOUS SALES	CR 800	00008184788	02/28/18	725.00			
4021	MISCELLANEOUS SALES	CR 800	ODP02221801	02/26/18	3,245.00			
4021	MISCELLANEOUS SALES	CR 800	ODP02231801	02/2//18	2,670.00	COO 010 45	560,946.00	71 272 45
1021	MISCELLANEOUS SALES	CR 800	00000104706	02/28/18	2,425.00	632,318.45	560,946.00	/1,3/2.45
1034	SALE OF OIL AND CAS	CR 900	00000104/00	02/20/10	212 50			
1034	SALE OF OIL AND GAS	CR 800	00008184789	02/28/19	5 144 11			
1034	SALE OF OIL AND GAS	TV 800	BT.015335	02/26/19	1.073 72			
034	SALE OF OIL AND GAS	TV 800	BT.015338	02/26/18	30 52			
034	SALE OF OIL AND GAS	JV 800	BL015341	02/26/18	308.00			
034	SALE OF OIL AND GAS	JV 800	BL015344	02/28/18	742.11			
1034	SALE OF OIL AND GAS	JV 800	BL015346	02/26/18	3,982.66			
1034	SALE OF OIL AND GAS	JV 800	BL015349	02/26/18	425.14			
1034	SALE OF OIL AND GAS	JV 800	BL015351	02/26/18	5,665.74			
1034	SALE OF OIL AND GAS	JV 800	BL015352	02/27/18	64.84			
1034	SALE OF OIL AND GAS	JV 800	BL015354	02/28/18	3,921.70			
4034	SALE OF OIL AND GAS	JV 800	BL015359	02/28/18	504.54			
034	SALE OF OIL AND GAS	JV 800	BL015360	02/28/18	122.00	1,224,921.25	2,302,535.00	-1,077,613.75
218	NV ENERGY HOOVER REBATE	CR 800	00008208051	02/27/18	685.48	976.51	4,500.00	-3,523.49
4238	COST ALLOC -NDOT 800 MHZ RADIO	JV 800	BL018075	02/27/18	504.54 122.00 685.48 10,500.00			
4238	COST ALLOC -NDOT 800 MHZ RADIO	JV 800	BL018076	02/28/18	30,000.00			

SCHEDULE OF REVENUES BY SUBSOURCE

This report displays revenue information for a specified fund, agency, organization and range of revenue GL's including sub revenue codes within a specified date range.

Note that a sub-revenue source is a two-digit code used to further identify revenue sources. This is not a required field. Sub-revenue sources are set up by the Controller's Office at the request of the agency, and are assigned to an existing revenue source.

Select **Fiscal Year** from the drop-down menu. **Note:** The current fiscal year will always be the default selection.

We are searching fiscal year 2015.

Rev	enue by Subsource Detail Report
	Select a Fiscal Year 2015 V
	Submit Reset

- Select Accounting Agency or Transaction Agency.
 - > Accounting Agency agency receiving revenue.
 - > **Transaction Agency** agency in the document ID.

We are using the **Accounting Agency**. Select **Agency** number from the drop-down menu, in this example we are selecting **agency #754** for Manufactured Housing.

	Revenue by Sub	source Detail	Report	
	Fiscal	Year: 2015		
	• Accounting Agenc	y 🔿 Transacti	ion Agency	
$\left[\right]$	Select an Agency	754 - MANUF	HOUSNG 🗸	
	Submi	Reset		
	Fiscal	e by Subsource Year: 2015 Acc Ite Report ODo	t. Agency: 75	4
	Fund Code	271 - MFG HOUS	SING V	
	Organization	0000 - MANUFA	CTURED HOUS	SING DIV 🗸 🗸
	Starting Revenue Source	3001 - SALES/US	SE TX 🗸	
	Ending Revenue Source	4999 - REC EXP	ACCT 🗸	
	Starting Date	07/01/2014		
	Ending Date	06/22/2015		
	G	enerate Report	Reset	

- Select Create Report or Download Report.
- Select the Fund Code from the drop-down menu. In this example we are selecting fund #271.
- Select the **Organization** number from the drop-down menu. In this example we are using the default setting.
- Select Starting Revenue Source from the drop-down menu. In this example we are using the default setting.
- Select Ending Revenue Source from the drop-down menu. In this example we are using the default setting.
- Enter the Starting Date and the Ending Date. In this example we are using the default setting.

The report lists in order by revenue source and will include each document processed during your date range selection with a total for that particular revenue source. The bottom of the report will also display the grand total of each of those revenue sources. Documents listed in the report are linked to **Document History**.

10 . 98			STATE OF I Office of the Sta		
			Revenue by Subsour	rce Detail Report	
		•		5 Accounting Year: 2015 Fund: 27 Revenue Source: 3001 - 4999	1
Revenue Source	Sub Revenue	Acceptance Date	Document Number	Line Description	Dollar Amount
3540		09/25/2014	CR 754 MHDHUD0919A	HUD DEPOSIT	-308.50
		09/25/2014	CR 754 MHDHUD0919B	HUD DEPOSIT	-216.00
		12/09/2014	CR 754 MHDHUD1205A	HUD DEPOSIT	-261.00
		01/16/2015	CR 754 MHDHUD0116A	HUD DEPOSIT	-288.00
		01/16/2015	CR 754 MHDHUD0116B	HUD DEPOSIT	-477.00
		02/17/2015	CR 754 MHDHUD0211A	HUD DEPOSIT	-17,294.50
		03/13/2015	CR 754 MHDHUD0313A	HUD DEPOSIT	-315.00
		04/20/2015	CR 754 MHDHUD0420A	HUD DEPOSIT	-189.00
		04/20/2015	CR 754 MHDHUD0420B	HUD DEPOSIT	-252.00
				Total for Revenue Source: 3540	-19,601.00

Example of the same report downloaded to Excel:

Fiscal Year	Agency	Fund Code	Organization	Revenue Source	Sub Revenue	Acceptance Date	Document Number	Line Description	Dollar_amount
2015	754	271	0	3540		9/25/2014	CR754MHDHUD0919A	HUD DEPOSIT	-308.50
2015	754	271	0	3540		9/25/2014	CR754MHDHUD0919B	HUD DEPOSIT	-216.00
2015	754	271	0	3540		12/9/2014	CR754MHDHUD1205A	HUD DEPOSIT	-261.00
2015	754	271	0	3540		1/16/2015	CR754MHDHUD0116A	HUD DEPOSIT	-288.00
2015	754	271	0	3540		1/16/2015	CR754MHDHUD0116B	HUD DEPOSIT	-477.00
2015	754	271	0	3540		2/17/2015	CR754MHDHUD0211A	HUD DEPOSIT	-17,294.50
2015	754	271	0	3540		3/13/2015	CR754MHDHUD0313A	HUD DEPOSIT	-315.00
2015	754	271	0	3540		4/20/2015	CR754MHDHUD0420A	HUD DEPOSIT	-189.00
2015	754	271	0	3540		4/20/2015	CR754MHDHUD0420B	HUD DEPOSIT	-252.00
2015	754	271	0	3601		7/8/2014	CR75400008026700	LICENSING	-100.00
2015	754	271	0	3601		7/8/2014	CR75400008026701	LICENSING	-3,925.00
2015	754	271	0	3601		7/8/2014	CR754MHDCC070214	LICENSING	-125.00
2015	754	271	0	3601		7/11/2014	CR75400008030595	LICENSING	-715.00
2015	754	271	0	3601		7/11/2014	CR754MHDCC070714	LICENSING	-80.00
2015	754	271	0	3601		7/14/2014	CR75400008026705	LICENSING	-350.00
2015	754	271	0	3601		7/15/2014	CR754MHDCC070914	LICENSING	-65.00
2015	754	271	0	3601		7/16/2014	CR75400008026706	LICENSING	-600.00
2015	754	271	0	3601		7/16/2014	CR754MHDCC071014	LICENSING	-175.00
2015	754	271	0	3601		7/16/2014	CR754MHDCC071114	LICENSING	-30.00
2015	754	271	0	3601		7/16/2014	PV75400001356534	REFUND FEE SPECIA	200.00

TRAIL BALANCE

This report displays general ledger account balances at the fund level.

Select Fiscal Year from the drop-down menu. The current fiscal year is the default selection.

We are using **fiscal year 2015** in this example.

Trial Balance Report	
Select a Fiscal Year 2015 V	
Submit Reset	

- Select Create Report or Download Report.
- Select a "fund" or a "range of funds" using the drop down menus. In this example we are selecting **fund #101**. Select a range of GLs (Balance Sheet Accounts, Revenue Sources or Expenditure Objects) using the drop down menus. In this example we are using the default settings for each of these types of accounts.

	Trial Balance Report Fiscal Year: 2015 Create Report ODownload	Report
PARAMETER NAME	FROM	TO
Fund Code	101 - GENERAL FUND 🗸	101 - GENERAL FUND V
Balance Sheet Account	1000 - CASH W/ TRSR 🗸	2820 - CASH OV DRFT V
Revenue Source	3001 - SALES/USE TX 🗸	4999 - REC EXP ACCT 🗸
Expenditure Object	5100 - SALARIES V	9901 - DO NOT USE 🗸
	Generate Report Reset	t

The report below was the result using the **Create Report** option:

Trial Balance Report

	I I IAI DAIAUCE	Keport		
Funds: 101 - 101, Ac	For Fiscal Year counts: 1000 - 283 July 1, 2014 - June	20, 3001 - 4999, 510	00 - 9901]
FUN	D: 101 - GEN	ERAL FUND		
	BALANCE	DEBITS	CREDITS	ENDING BALANCE
BALANCE SHEET ACCOUNTS				
1000 CASH WITH TREASURER	939,318,336.05	10,445,472,525.65	-10,714,593,505.02	670,197,356.68
1005 POOLED INVESTMENT FMV ADJUSTMT	-9,595,227.00	9,595,227.00	0.00	0.00
1101 PETTY CASH	17,690.00	0.00	0.00	17,690.00
1102 CASH WITH TRUST AGENT	50,320.12	0.00	0.00	50,320.12
1103 OUTSIDE BANK ACCOUNTS	2,408,163.86	0.00	0.00	2,408,163.86
1410 TREAS INV OTHER THAN TCD'S	10,858,183.00	149,994,409.73	-149,994,409.73	10,858,183.00
1600 ACCOUNTS RECEIVABLE	139,524.24	141,557.31	-106,871.53	174,210.02
1607 ACCTS REC-JR LIVESTOCK SHOW BD	1,986.00	0.00	0.00	1,986.00
1614 OTHER RECEIVABLES	15,829.89	0.00	0.00	15,829.89

The created report will display the balance sheet accounts, revenue sources and objects of expenditures specific to that selected fund with totals being displayed for each. A grand total displays at the bottom of the report.

The report below was the result using the **Download Report** option:

Ending Balance	Credit Amount	Debit Amount	Beginning Balance	Account	t	End Date Fund	Begin Date	Acct Yr
670,197,356.68	-10,714,593,505.02	10,445,472,525.65	939,318,336.05	1000 CASH WITH TREASURER	101	6/22/2015	7/1/2014	2015
0.00	0.00	9,595,227.00	-9,595,227.00	1005 POOLED INVESTMENT FMV ADJUSTMT	101	6/22/2015	7/1/2014	2015
17,690.00	0.00	0.00	17,690.00	1101 PETTY CASH	101	6/22/2015	7/1/2014	2015
50,320.12	0.00	0.00	50,320.12	1102 CASH WITH TRUST AGENT	101	6/22/2015	7/1/2014	2015
2,408,163.86	0.00	0.00	2,408,163.86	1103 OUTSIDE BANK ACCOUNTS	101	6/22/2015	7/1/2014	2015
10,858,183.00	-149,994,409.73	149,994,409.73	10,858,183.00	1410 TREAS INV OTHER THAN TCD'S	101	6/22/2015	7/1/2014	2015
174,210.02	-106,871.53	141,557.31	139,524.24	1600 ACCOUNTS RECEIVABLE	101	6/22/2015	7/1/2014	2015
1,986.00	0.00	0.00	1,986.00	1607 ACCTS REC-JR LIVESTOCK SHOW BD	101	6/22/2015	7/1/2014	2015
15,829.89	0.00	0.00	15,829.89	1614 OTHER RECEIVABLES	101	6/22/2015	7/1/2014	2015
0.00	-2,603,250.00	0.00	2,603,250.00	1640 ACCRUED INTEREST RECEIVABLE	101	6/22/2015	7/1/2014	2015
0.00	-448,295.00	0.00	448,295.00	1672 DUE FROM SPECIAL REV. FUNDS	101	6/22/2015	7/1/2014	2015
0.00	-1,183,212.00	0.00	1,183,212.00	1675 DUE FROM ENTERPRISE FUNDS	101	6/22/2015	7/1/2014	2015
0.00	-71,662.00	0.00	71,662.00	1676 DUE FROM INTERNAL SERVICE FUND	101	6/22/2015	7/1/2014	2015
190,321,521.00	0.00	0.00	190,321,521.00	1679 DUE FROM FEDERAL GOVERNMENT	101	6/22/2015	7/1/2014	2015
0.00	-25,360,598.00	27,486.00	25,333,112.00	1680 DUE FROM LOCAL GOVERNMENT	101	6/22/2015	7/1/2014	2015
902,697.68	-603,284.26	10,832.63	1,495,149.31	1688 DUE FROM PERMANENT FUND	101	6/22/2015	7/1/2014	2015
0.00	-10,482,901.00	0.00	10,482,901.00	1730 INVENTORY	101	6/22/2015	7/1/2014	2015
105,376.48	-10,066,415.10	106,711.08	10,065,080.50	1735 PREPAID EXPENSES	101	6/22/2015	7/1/2014	2015
595,713.81	0.00	0.00	595, 713.81	1843 ADVANCE TO COMPUTER FACILITY	101	6/22/2015	7/1/2014	2015
5,000,000.00	0.00	0.00	5,000,000.00	1844 ADVANCE TO HIGHER ED TUITION	101	6/22/2015	7/1/2014	2015
202,988.00	0.00	0.00	202,988.00	1848 ADVANCE TO PERSONNEL	101	6/22/2015	7/1/2014	2015
2,437,500.00	0.00	0.00	2,437,500.00	1849 ADVANCE TO OTHER FUND - I	101	6/22/2015	7/1/2014	2015
683,710.00	0.00	415,000.00	268,710.00	1851 ADVANCE FOR CAPITAL PROJECTS	101	6/22/2015	7/1/2014	2015
16,267,054.04	0.00	0.00	16,267,054.04	1991 LOANS AND NOTES RECEIVABLE	101	6/22/2015	7/1/2014	2015
-1,944,580.39	-3,554,249,707.34	3,784,983,101.29	-232,677,974.34	2000 SYSTEM USE-VOUCHERS PAYABLE	101	6/22/2015	7/1/2014	2015
-2,640,354.24	-1,395,536.16	830,912.48	-2,075,730.56	2001 CANCELLED VOUCHERS PAYABLE	101	6/22/2015	7/1/2014	2015
234,021.50	0.00	0.00	234,021.50	2002 STALE CHECKS PAYABLE	101	6/22/2015	7/1/2014	2015

VENDOR BOOK BY AGENCY

This report displays a historic record of all vendors used by an agency, including deleted vendors.

Note: This is a list of vendors the agency has used. If you cannot locate the vendor within this list, look for the vendor in **Vendor/Voucher/Check Inquiry**.

		Create R	eport 🔘	Download Report	
Select	an A	gency		060 - CONTROLLER	$\mathbf{\sim}$
Select	Orga	nization (Codes		
		• All	OR	○Enter a Range	
From	Code	Ex: 000)0)		
To Co	ode	(Ex: 999	9 or ZZZZ	Z)	

- Select Create Report or Download Report.
- Select an **Agency** code from the drop-down list. In this example we are selecting agency **060**.
- Under Select Organization Code, select ALL or Enter a Range.
- If you selected Enter a Range, enter a From Code and a To Code. In our example we are using the default setting.

The report below was the result using the **Create Report** option:

	Vendor Book by Agency Agency: 060 CONTROLLER Organization: ALL										
Vendor #	Vendor Name	endor Name Address City St				EFT	Hold				
T29028474	AAA ACTION RUBBER STAMPS LLC	1537 W OAKEY BLVD 702/221-5400 SALES@ACTIONRUBBERSTAMPS.COM	LAS VEGAS	NV	89102- 2626	н	Y				
T27033159	ACADEMY X INC	601 MONTGOMERY ST STE 409 415/658-6771 ACCOUNTING@ACADEMYX.COM	SAN FRANCISCO	CA	94111- 2607	A	N				
T81097398	ACCURATE MOBILE LOCKSMITH INC	PO BOX 840 775/883-8444	MINDEN	NV	89423- 0840	N	N				
T81038656	ACES HIGH MANAGEMENT LLC DBA	SADDLE WEST HOTEL CASINO 1220 S HIGHWAY 160 775/727-1111 KSAENZ@SADDLEWEST.COM	PAHRUMP	NV	89048- 4710	A	N				
T80001030	ADDISON INC	5685 CAMERON ST 702/876-9800	LAS VEGAS	NV	89118- 2204	N	Y				

For best results, use landscape orientation when printing this report.

Agor -	Veridor A	Veridur Name	Vendor Address1	Vendor Address2	Vendor Address2a	Oty .	St	Zip Code	Phone	EFT	Hold
'060	'T29028474	AAA ACTION RUBBER STAMPS LLC		1537 WI DAKEY BLVD	SALES@ACTIONFUBBERSTAMPS.COM	LAS VEGAS	NV.	89102-2626	702/221-540	а н	Y
050	¹ T27038159	ACADEMY X INC		501 MONTGOMERY ST STE 409	ACCOUNTING@ACADEMYX.COM	SAN FRANCISCO	CA	94111-2607	415/658-677	1 A	N
060	'TB109739B	ACCURATE MOBILE LOC(SMITH INC		PO BOX 848		MINDEN	NV-	89423-0040	775/803-844	iá N	N
'060	'TB1038656	ACES HIGH MANAGEMENT LLC DBA	SADDLE WEST HOTEL CASI NO	1220 S FIGHWAY 150	KSAENZ@SADDLEWEST.COM	PAHRUMP	NV	89048-4710	775/727-111	1 A	N
050	'T80001030	ADD SON INC		5685 CAMERON ST		LAS VEGAS	NV	89118-2204	702/876-980	0 N	Y
'060	'T8087588D	ADVANCE INSTALLATIONS INC.		1514 HYMER AVE	LENNIFER@ADVANCE NSTALLATIONS.	SPARKS	NM-	89431-5538	775/359-149	6 A	N
060	'T80121790	ALDRICH, JAY DBA	JAV ALDRICH PHOTOGRAPHY	PO BOX 1807	JAV@PYRAMID.NET	MINDEN	NV	89423	775/782-439	a N	N
050	125025654	ALIANTE GAMING LLC	ALIANTE CASINO & HOTEL	7600 ALLANTE PKWY	MREVNOLDS@ALIANTEGAMING.COM	NORTH LAS VEGAS	NV	89084-2502	702/692-752	5 A	N
'060	'T25007465	ALPINE LOCK INC		4630 US HIGHWAY 50 E STE B	ALPINELOCKSMITH NG@3MAIL.COM	CARSON CITY	NV.	89701-1927	775/885-071	9 A P	N
060	¹ T80990548	AMERICAN BAR ASSOCIATION		321 N CLARK ST	CASHRECEIPTSBILLING@AMERICANBA	CHICAGO	IL.	60604 4714	312/988 500	C A	N
060	'FUR00034228	AMERICAN BUSINESS FORMS INC.	DBA AMERICAN SOLUTIONS FOR BUS	8479 SOLUTION CENTER	ARDEPT@AMERICANBUS.COM	CHICAGO	IL:	60677	800/714-728	6 A	N
'060	'TB1005289	AMERICAN FUTURE SYSTEMS INC.	DBA PROGRESSIVE BUSINESS PUBCN	370 TECHNOLOGY DR	KMUERAV@PBP.COM	MALVERN	PA	19355-1315	610/695-860	A D	N
050	'T81005289E	AMERICAN FUTURE SYSTEMS INC	PROGRESSIVE BUS AUDIO CONF	376 TECHNOLD GY DR	KMURRAV@PBP.COM	MALVERN	PA	19805-1815	800/964-609	a A	N
'060 ·	102000820	AMERICAN SHREDDING INC		530 SPICE ISLANDS DRISTE D	MARIA, HD@GBCGLOBALINET	SPARKS	NV.	89431	775/350-300	6 A	P.
060	'T32002989	ANGUS HAMER INC		4400 AUBURN BLVD STE 110		SACRAMENTO	CA.	95841	916/779-290	0 N	N
050	'T32002989A	ANGUS HAMER INC		PO BOX 100855		PASADENA	CA	91189	916/779-290	0 N	N
'060	'FUR00005966	AND/TER INCIDEA	CLABK SECURITY PRODUCTS	PO BOK 847428	OVER DEPARTMENT (\$440) CER COM	BALLAS	DK	75284-7428	800/297-11/	0 A	N

The report below was the result using the **Download Report** option:

Download the report into Excel for editing or print it directly from DAWN.

TRANSACTION EXCEPTION REPORT

The **Transaction Exception Report** is a printable/downloadable report of an agency's unprocessed documents.

- Select Create Report or Download Report.
- Select Agency number from the drop-down menu. We are selecting agency #050.



The report will display the document number, description line, account coding information, dollar amounts and the applicable error message.

	Transaction Exception Report													
	Agency: 050													
Document No	Description	FY	Fund	Agy	Orgn	Sorg	Approp	Actv	Func	Objt	Rev	Srev	Job Number	Dollar Amount
CR050BLM	T HUDDER													409896.51
	*F049 DOCUMENT IS ON HOLD													
CR050DM008090086	ILI													64.35
	*F049 DOCUMENT IS ON HOLI	>												
CR050FERNLC50616	REV FERNLA50616		658	050	0000		607600				4274			3,750,000.00
	A240E REV BUD LINE NOT FO	UNI)					A049E APPR UNIT DOES NOT EXIST						
CR050LGIP														
	*F049 DOCUMENT IS ON HOLI)												
CR050MASSAGEFINE														
	*F049 DOCUMENT IS ON HOLI)												
CR050MFDOT	T SIMPSON													
	*F049 DOCUMENT IS ON HOLI)												

The report below was the result using the **Create Report o**ption:

The report will display the document number, description line, account coding information, dollar amounts and the applicable error message.

The report below was the result using the **Download Report o**ption:

Document No	Description	FV	Fund	ASY	Orgn	Sorg	Approp	Actv	Func	Objt	Rev	Snev	Job Numb Dollar Amour
CR050BLM	THUDDER												409,896.51
	*F049 DOCUMENT IS ON HOLD												
CR050DM008090086	ILI												64.35
	*F049 DOCUMENT IS ON HOLD												
CR050FERNLC50616	REV FERINLAS0616		65	8 5	0	0	607600				4274		3,750,000.00
	A240E REVIBUD LINE NOT FOUND		AD49E A	PPR UNIT D	GES NOT	EXIST							
CR050LGIP													
	*F049 DOCUMENT IS ON HOLD												
CR050MASSAGEFINE													
	*F049 DOCUMENT IS ON HOLD												
CR050MFDOT	T SIMPSON												
	*F049 DOCUMENT IS ON HOLD												
CR050MFMRP	T SIMPSON												0.00
	*F049 DOCUMENT IS ON HOLD												
CR050MOTORCVCLER	NAME												0.00
	*F049 DOCUMENT IS ON HOLD												
CR050PAYRET	T SIMPSON												0.00
	*F049 DOCUMENT IS ON HOLD												
CR050POOLED	THUDDER												7,067.40
	*F049 DOCUMENT IS ON HOLD												

RECEIVABLE GL DETAIL

This report summarizes transactions in balance sheet (general ledger) accounts 1600 through 1699 (receivable GLs). This report is used with the receivable system in ADVANTAGE. This report is used by State Purchasing, the Department of Transportation and the Department of Agriculture.

Γ		General Ledger	oad Report
L	Civili	raport o Down	ous report
		es (RE) OIN and	l Adjustments and Adjustments
Dota	Accella		and requirents
d	Fund	(Ex: 101	101
	Agency	(Ex: 083)	550
U			
l	Status	• Open OClose	
Ent	er either	a Fiscal Year <mark>OR</mark>	a Date Range
			tions within that fiscal ye
electing a da	ite range w	ill display all transaction	ons within that date range
los a	ct a Fisc	al Year	NONE V
Sele			
Sele		OR	
	n Date	OR (mm/dd/yyyy)	12/01/1998
		0.000	12/01/1998 06/19/2015

- Select Create Report or Download Report.
- Select Receivables (RE) or IN and Adjustment or Both Receivables and IN and Adjustments. Enter a Fund.
- Receivables-displays outstanding receivables (RE documents).
- Invoices and Adjustments (IN documents)-displays all transactions posted to the receivable GLs that are not related to **RE** documents (this includes INs and their corresponding CRs and JVs).
- Enter an Agency.
- Enter a To Date. The From date must be the default date. In this example we will are using fund #101 and agency #550.

The report lists all documents within your search criteria with a grand total at the bottom of the report. Documents listed in the report are linked to **Document History Inquiry**.

	Receivable General Ledger Detail Report										
	Receivable Documents Fund: 101 Balance Sheet Account: 1600 Acceptance Date Range: 12/01/1998 - 06/19/2015 Status: Open										
Agency: 55	sgency: 550										
Budget Code	Document #	Customer Number	Address Ind	Customer Name	Process Date	Record Date	Dollar Amount				
4491	<u>RE 550</u> 00000013142	****SC		MISCELLANEOUS CUST AGRICULTURE	01/15/2003	01/15/2003	55.00				
4540	<u>RE 550</u> 00000024614	****SC		MISCELLANEOUS CUST AGRICULTURE	09/02/2008	09/02/2008	1.28				
4540	<u>RE 550</u> 00000024698	****SC		MISCELLANEOUS CUST AGRICULTURE	11/10/2008	11/10/2008	25.00				
4540	<u>RE 550</u> 00000024806	****SC		MISCELLANEOUS CUST AGRICULTURE	02/09/2009	02/09/2009	40.00				
4540	<u>RE 550</u> 00000024839	****5412		PERI AND SONS FARMS INC	03/09/2009	03/06/2009	40.00				

OVERPAYMENT GL DETAIL

This report summarizes transactions in balance sheet (general ledger) account 2189 (System Use - AR Overpayment Account.) The overpayment GL is credited when an agency posts an overpayment either by directly applying the overpayment to an **RE** document or by posting the overpayment amount to GL 2189. This report is used by State Purchasing, the Department of Transportation and the Department of Agriculture.

Overpayment General Ledge	er Detail Report							
Create Report O Download Report								
(Enter either a Fiscal Year OR a Date Range)								
Select a Fiscal Year	NONE V							
OR								
From Date (mm/dd/yyyy)	07/01/2014							
To Date (mm/dd/yyyy)	06/19/2015							
	Reset							

- Select Create Report or Download Report.
- Enter an **Agency** number. We are using **agency #550** (Department of Agriculture) in this example.
- Select a Fiscal Year OR;
- Enter a From Date and a To Date. The From Date defaults to the first day of the fiscal year and the To Date defaults to the current date. If changing the dates, use the format displayed.

The report below was the result using the **Create Report** option:

			Overp	ayment G	eneral Leo	lger Detail Report			
						nce Sheet Account: 2189 01/2006 - 09/26/2006	,		
Agency: 550		Accept	Record	Vend/Cust	Address	122002-2000-2000	Dollar	Line	
Document #	Ref Doc #	Date	Date	Number	Ind	Vend/Cust Name	Amount	#	Line Description
CR 550 410324		08/16/2006	08/10/2006				-11.00	09	OVERPYMT ON RE #WM5213
CR 550 6176261		08/18/2006	08/18/2006				-50.00	10	OVERPYMT ON RE #WM5788
CR 550 410329A		08/21/2006	08/17/2006				-36.00	79	DUP PYMT ON RE #22486

Currently there are no results for any of these three agencies so the picture above is an old report for the Department of Agriculture. Documents listed in the report are linked to **Document History Inquiry**.

CHART OF ACCOUNTS

The **Chart of Accounts** allows agencies to view and download specific chart of accounts elements for use with their document preparation.

Chart of Acco	ount Listings
Select a Fiscal	Year 2015 🗸
Submit	Reset

- Select a **Fiscal Year** from the drop-down menu. The default in this field is the current fiscal year. Fiscal year **2015** is being used in these examples.
- Select Submit.

Chart of Account Listings Create Report ODownload Report							
• List Agency Codes							
OList Agency/Organization Codes	ALL 🗸						
OList Agency/Organization/Sub Organization Codes	ALL 🗸						
OList Appropriation Codes							
OList Appropriation Codes for a Fund	101 🗸						
OList Appropriation Codes for an Agency	010 🗸						
CList Fund Codes							
O List GL Account Codes	ALL 🗸						
O List Sub Revenue Codes							
OList Jobs (Fiscal Year not Required)							
OList Fixed Asset Location Codes for an Agency							
Generate Report Reset							

- Select Create Report or Download Report.
- Select the radio button next to the desired report.
- Select a Fund, Agency or type of GL where indicated by a drop-down menu. Selecting ALL will return everything.
- Select Generate Report.

Users can also change the fiscal year of the required reports on this screen.

List Agency Codes

This view displays the three-digit agency number with the agency name.

	Chart of Account Listings Agency Codes for FY 2015									
Agency Code	Agency Name									
010	GOVERNOR'S OFFICE									
011	STATE ENERGY OFFICE									
012	NUCLEAR PROJECTS OFFICE									
014	SCIENCE INNOVATION & TECH									
015	FINANCE OFFICE									
016	GOVERNOR'S INTERNAL AUDIT									
017	WESTRN REGION HIGHER ED COMPCT									
020	LIEUTENANT GOVERNOR'S OFFICE									
030	ATTORNEY GENERAL'S OFFICE									
040	SECRETARY OF STATE'S OFFICE									
050	TREASURER'S OFFICE									
051	COLLEGE SAVINGS TRUST									
052	HIGHER EDUCATION TUITION									

List Agency/Organization Codes

This view displays the three-digit agency number, agency name, four character organization code along with the organization name.

	Chart of Account Listings Agency/Organization Codes for FY 2015								
Agency Code	Agency Name	Organization Code	Organization Name						
060	CONTROLLER'S OFFICE	0000	CONTROLLER'S OFFICE						
060	CONTROLLER'S OFFICE	0100	FAIRVIEW TRAINING ROOM						
060	CONTROLLER'S OFFICE	1130	HR-CONTROLLER GENERAL ACCOUNT						
060	CONTROLLER'S OFFICE	1140	HR-DEBT RECOVERY ACCOUNT						
060	CONTROLLER'S OFFICE	6000	HR-GEN FD APPROPRIATION CLRNG						
060	CONTROLLER'S OFFICE	6120	HR-ESCHEATED ESTATES						
060	CONTROLLER'S OFFICE	6121	HR-TRANSFERS TO OTHER FUNDS						
060	CONTROLLER'S OFFICE	9000	ADD AFTER THE DELETE						

List Agency/Organization/Sub Organization Codes

This view displays the three-digit agency number, agency name, four character organization code, organization name, two character sub organization code and sub organization name.

	Chart of Account Listings Agency/Organization/Sub Organization Codes for FY 2015							
Agency Code	Agency Name Organization Name Sub Organization							
060	CONTROLLER'S OFFICE	0000	CONTROLLE 'S OFFICE					
060	CONTROLLER'S OFFICE	0100	FAIRVIEW TRAINING ROOM					
060	CONTROLLER'S OFFICE	1130	HR-CONTROLLER GENERAL ACCOUNT					
060	CONTROLLER'S OFFICE	1140	HR-DEBT RECOVERY ACCOUNT					
060	CONTROLLER'S OFFICE	6000	HR-GEN FD APPROPRIATION CLRNG					
060	CONTROLLER'S OFFICE	6120	HR-ESCHEATED ESTATES					
060	CONTROLLER'S OFFICE	6121	HR-TRANSFERS TO OTHER FUNDS					
060	CONTROLLER'S OFFICE	9000	ADD AFTER THE DELETE					

List Appropriation Codes

This view displays the fiscal year, four-digit budget account code, two digit category, appropriation name, appropriation agency and appropriation organization. The report must be downloaded to a spreadsheet because it contains too much data to be displayed.

Chart of Account Listings Appropriation Codes for FY 2015

The report you have selected to create contains too much data to be displayed. It must be downloaded to a spreadsheet.

Fiscal Year	BudAcctCode	BudAcctCa	Approp. Name	Approp. A	Approp. Org
2015	1000	0	OFFICE OF THE GOVERNOR	10	0
2015	1000	1	PERSONNEL SERVICES	10	0
2015	1000	2	OUT OF STATE TRAVEL	10	0
2015	1000	3	IN STATE TRAVEL	10	0
2015	1000	4	OPERATING	10	0
2015	1000	5	EQUIPMENT	10	0
2015	1000	8	NGA/NSHE	10	0
2015	1000	9	NGA/NDE	10	0
2015	1000	10	USA FUNDS FELLOW PROGRAM	10	0
2015	1000	17	NCNCS ONE SHOT	10	0
2015	1000	18	HOMELAND SECURITY	10	0
2015	1000	26	INFORMATION SERVICES	10	0
2015	1000	27	ONE-SHOT SB186	10	0
2015	1000	30	TRAINING	10	0
2015	1000	82	DEPARTMENT COST ALLOCATION	10	0
2015	1000	87	PURCHASING ASSESSMENT	10	0
2015	1000	93	REVERSION	10	0

List Appropriation Codes for a Fund

This view displays the four-digit budget account code, two digit category, appropriation name, appropriation agency and appropriation organization.

Chart of Account Listings Appropriation Codes for Fund 721 (FY 2015)								
Budget Account CodeBudget Account Category CodeAppropriation NameAppropriation AgencyAppropriation 								
1365	00	ENTERPRISE APPLICATION SUPPORT	180	0000				
1373	00	OFFICE OF CIO	180	0000				
1385	00	COMPUTER FACILITY	180	0000				
1386	1386 00 DATA COMMUNI		180	0000				
1387	00	TELECOMMUNICATIONS	180	0000				
1388	1388 00 NETWORK TRANSPORT SERVICES		180	0000				
1389	00	SECURITY	180	0000				
1405	00	ADMIN-IT-INFO TECH CONSOLD DPS	180	0000				

List Appropriation Codes for an Agency

This view displays the four-digit budget account code, two digit category, appropriation name and appropriation organization.

Chart of Account Listings Appropriation Codes for Agency 407 (FY 2015)						
Budget Account Code	Appropriation Organization					
3228	00	0000				
3228	01	PERSONNEL SERVICES	0000			
3228	02	OUT OF STATE TRAVEL	0000			
3228	03	IN STATE TRAVEL	0000			
3228	04	OPERATING	0000			
3228	05	EQUIPMENT	0000			
3228	06	BLDGS/IMPRV	0000			
3228	3228 11 NOMADS		0000			
3228	12	TRANSACTION COSTS	0000			
3228	13	SHAP WEB APPLICATION	0000			

List Fund Codes

This view displays the three-digit fund code along with the fund name.

Chart of Account Listings Fund Codes for FY 2015								
Fund Code	Fund Code Fund Name							
101	GENERAL FUND							
201	201 HIGHWAY FUND							
205	205 UNEMPLOYMENT COMP ADMIN FUND							
210 WORKER'S COMP AND SAFETY FUND								
216 REAL ESTATE ED RESRCH AND RECV								
223 INSURANCE EXAMINATION FUND								
224 PUBLIC UTILITY COMM REG FUND								
225 TOURISM PROMOTION FUND								
226	TRANSPORTATION SERVICES AUTH							
230	DISASTER RELIEF FUND							
233	DAIRY COMMISSION FUND							
235	EMPLOYMENT SECURITY FUND							
240	OFFENDERS STORE FUND							
244	GAMING INVESTIGATIVE FUND							
245	TAXICAB AUTHORITY FUND							

List GL Account C odes

Selecting **Object Codes** displays the object code, object name, 1099 reportable status, and 1099 income type. Budget account code and agency codes are listed for those agencies which request a special object name for their own purposes. **Note:** Requests for a special object name must be submitted to the CAFR Chief Accountant at the Controller's Office for approval and set-up.

	Chart of Account Listings Expenditure Object Codes for FY 2015								
Object Code	Object Name	1099 Reportable	1099 Income Type		Agency Code				
5100	SALARIES	NO							
5120	FURLOUGH ADJUSTMENTS	NO							
5170	SEASONAL	NO							
5190	SUPPLEMENTAL MILITARY PAY	NO							
5200	WORKERS COMPENSATION	NO							
5300	RETIREMENT	NO							
5305	RETIREMENT - NON PERS	NO							
5310	RETIREMENT PURCH OF SVC-STATE	NO							
5400	PERSONNEL ASSESSMENT	NO							
5440	PERSONNEL SUBSIDY	NO							
5500	GROUP INSURANCE	NO							
5610	SICK LEAVES	NO							
5620	ANNUAL LEAVES	NO							

Use **Edit: Find** or **Ctrl+F** to search for a specific GL or phrase. Enter the GL or phrase you are searching for in the **Find** box. Select **Next**. Each type of browser may have slightly different ways to use their find feature.

1099 Income Type Fields

The following is a list of the types of income that coincide with the number in the **1099 Income Type** field. Note: Not all GL's are reportable on 1099s.

For 1099-MISC Returns:

Rent (1) Royalties (2) Prizes and Awards (3) Fishing Boat Proceeds (5) Medical & Health Care Payments (6) Non-employee Compensation (7) Substitute Payments in Lieu of Dividends & Interest (8) Direct Sales of Consumer Product for Resale (9) Golden Parachute Payments (13) Payments to Attorneys (14)

For 1099-INT Returns:

Interest Income (1)

Early Withdrawal Income (2)

Interest on U.S. Savings Bonds and Treasury Obligations (3)

Foreign Tax Paid (5)

For 1099-G Returns:

Unemployment Compensation (1) State or Local Income Tax Returns, Credits or Offsets (2) Taxable Grants (6) Agricultural Payments (7)

List Sub Revenue Codes

This view displays the revenue code, revenue name, sub revenue code along with the sub revenue name.

	Chart of Account Listings Sub Revenue Codes for FY 2015								
Revenue Code	Revenue Name	Sub Revenue Name							
3055	REAL PROPERTY TRANSFER TAX	01	CARSON CITY						
3055	REAL PROPERTY TRANSFER TAX	02	CHURCHILL COUNTY						
3055	REAL PROPERTY TRANSFER TAX	03	CLARK COUNTY						
3055	REAL PROPERTY TRANSFER TAX	04	DOUGLAS COUNTY						
3055	REAL PROPERTY TRANSFER TAX	05	ELKO COUNTY						
3055	REAL PROPERTY TRANSFER TAX	06	ESMERALDA COUNTY						
3055	REAL PROPERTY TRANSFER TAX	07	EUREKA COUNTY						
3055	REAL PROPERTY TRANSFER TAX	08	HUMBOLDT COUNTY						
3055	REAL PROPERTY TRANSFER TAX	09	LANDER COUNTY						
3055	REAL PROPERTY TRANSFER TAX	10	LINCOLN COUNTY						

List Jobs (Fiscal Year not Required)

This report lists the job number, job description and job status.

Chart of Account Listings Jobs						
Job Number	Job Status					
00	HEADQUARTERS					
001NMS13	NATIONAL MORTGAGE SETTLEMENT					
01	WESTERN REGION					
010	CARSON CITY AREA					
011	CAPITOL BUILDING -101 N CARSON					
012	BLASDEL-209 E MUSSER					
014	HERO'S MEMORIAL-198 S CARSON					
015	OLD SUPREME COURT-N CARSON					
016	LAKEVIEW HOUSE-N CARSON					
017	SUPREME COURT-S CARSON					
018	ASH CANYON TREATMENT					
019	GOVERNOR'S MANSION-MTN ST					
02	EASTERN REGION					

List Fixed Asset Location Codes for an Agency

This report displays the location code, location name and location address. The location code will be needed in order to obtain the fixed asset report.

Fixed Asset Agency Location Codes AGENCY 060 - CONTROLLER'S OFFICE has fixed assets at the following locations:								
Location Code	Location Agency Name Location Address							
0086	CONTROLLER'S OFFICE	101 NORTH CARSON STREET #5						
0544	CONTROLLERS OFFICE	515 E MUSSER ST, 2ND FLR						
0645	0645 CONTROLLERS TRAINING ROOM 727 FAIRVIEW DR STE C, CC							
<u>0779</u>	CONTROLLERS/FAST FACILITY	4615 W SUNSET RD LV						
0780	CONTROLLER'S/SEOC NAT. GUARD	2478 FAIRVIEW DR						
0996	0996 CONTROLLERS TRAINING ROOM 727 FAIRVIEW DR STE B, CC							
<u>1001</u>	1001 CONTROLLER'S 555 E WASHINGTON AVE ST4300 LV							

INTERNAL BUDGET REPORT

The **Internal Budget Report** displays agency-designated internal budget amounts. This information is entered through the **INBI** table in ADVANTAGE.

Using the INBI Table in ADVANTAGE

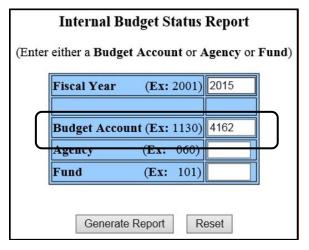
The **Internal Budget Report** allows agencies to establish non-restrictive budgets at levels other than the category for internal monitoring and to view progress against those internal budgets. The **Internal Budget Report** includes reports that display expenditure totals by category or organization or display transaction details for the entire budget and reports that display revenue totals by organization or display transaction details for entire budget.

By entering data on the **Internal Budget Inquiry (INBI)** table in ADVANTAGE, users can designate internal budget amounts to organizations, sub-organizations, revenue source codes and object codes (GLs) and track the budget information through the **Internal Budget Report** in DAWN. Data entered on the **INBI** table appears in DAWN's **Internal Budget Report** one business day after the table entry is made.

Internal budget amounts are for internal purposes only and are not verified as transactions are processed. Internal budgets can be overspent without warning or error messages in ADVANTAGE.

It is not necessary to use the internal budget function to benefit from this report. Select the hyperlinks to reports that display budget totals or transaction detail reports (by obligations or receipts/funding, separately or together).

Searching the Internal Budget Report



- The current fiscal year will default in the fiscal year field. This example is using fiscal year 2015.
- Enter either a Budget Account or Agency or Fund. For our example we will use budget account #4162.
- Select Generate Report.

Listing the Internal Budget Balance Details

Displays internal budget amounts as entered by the agency by budget, organization, suborganization and object code. These amounts are entered directly into ADVANTAGE using the **Internal Budget Inquiry (INBI)** table.

III(e) II	al Budget Stat	ius Report		
Fiscal Year: 2015	Budget	Account: 4162 ST	TATE PARKS	1
Fund: 101 GENERAL	FUND	Agency: 704 P	ARKS DIVISION	
[]	VTD Actual	Internal Budget	Difference	
Total Receipts/Funding		and the second se	11,250,051.75	
Total Expenditures	9,064,813.30			
Total Encumbrances	.00			
Total Pre-encumbrances	.00			6
Total Obligations	9,064,813.30	12,354,341.00	3,289,527.70	45
Realized Funding Available	2,185,238.45			
ET INFORMATION ABOUT RECEIPTS <u>Receipt/Funding Totals</u>	FUNDING (GET INFORMAT	TON ABOUT O	
Receipt/Funding Totals by Organiza	10 miles		Totals by Organ	
Receipt/Funding Transaction Deta	a la se a la seconda de la		ns Transaction I	etails
	eceipt/Funding al Budget Balai	Transaction Deta nce Details	<u>iils</u>	

Internal Budget Balance Details Selection

• Select Create Report or Download to Spreadsheet.



Example of Internal Budget Balance Detail for **budget account #4162** using **Create Report** option:

Internal Budget Status Report - Details for Internal Budget Balances								
Fiscal Year: 2015								
		Fund:	101 GEN	VERAL FUN	ID			
	Budş	get Account:	4162 STA	TE PARKS				
		Agency:	704 PAR	KS DIVISIO	DN 🔓			
Appr Unit	Org	Sub-Org	Object	Revenue Source	Internal Budget			
416226	0226				.00			
Total Catego	ry Leve	1			.00			
416201	416201 0553 02 5100 13,315.00							
416201	416201 0101 02 5100 69,217.00							
416201	0555	02	5100		29,293.00			

Receipts/Funding or Obligations

The following page gives you a number of options to choose from to obtain information regarding **Receipts/Funding** or **Obligations**.

Interna	ıl Budget Sta	tus Report		
Fiscal Year: 2015	Budget	Account: 4162 ST	TATE PARKS]
Fund: 101 GENERAL	FUND	Agency: 704 P/	ARKS DIVISION	Ī
	YTD Actual	Internal Budget	Difference	
Total Receipts/Funding	11,250,051.75	.00	11,250,051.75	
Total Expenditures	9,064,813.30			
Total Encumbrances	.00			
Total Pre-encumbrances	.00			N
Total Obligations	9,064,813.30	12,354,341.00	3,289,527.70	G₂
Realized Funding Available	2,185,238.45			
GET INFORMATION ABOUT RECEIPTS/ <u>Receipt/Funding Totals</u> <u>Receipt/Funding Totals by Organizat</u> Receipt/Funding Transaction Detai	tion	Obligations	ION ABOUT O ns Totals by Cat Totals by Orga ns Transaction I	tegory nization
	a loss and the second second second	Transaction Deta		7ctans
	al Budget Bala			

Receipt/Funding Totals


Displays receipt totals to date by funding source to date for the budget account.

• Select the **Funding Source** to view total receipts by organization.

	Internal Budget Status Report - Receipt/Funding Receipt/Funding Summary												
Fisc	al Year: 201 Fund: 10	5 1 GENERAL FUND				STATE PARKS PARKS DIVISIO	N						
	Receipt/	YTD Actu Funding 11,250,051	al Interna 75	0		ifference 250,051.75							
Funding Source	Fun	ding Source Descript	tion	Amo	unt	Internal Budget	Difference						
42	APPROPRI	ATIONS		3,552,8	37.00	.00	-3,552,837.00						
47	BEGINNIN	G CASH		1,843,8	305.00	.00	-1,843,805.00						
3303	MARINA E	EVELOPMENT GAS	S TAXES	1,013,7	728.87	.00	-1,013,728.87						
<u>3501</u>	FEDERAL	RECEIPTS-A		4,9	913.35	.00	-4,913.35						
3574	FED REIM	BURSEMENT		60,5	508.00	.00	-60,508.00						
3589	FED GRAN	T-I		221,1	83.52	.00	-221,183.52						
3717	VETERAN	ADMIN CHRG-CUR	RENT FY	2,2	220.00	.00	-2,220.00						

Totals by Organization

Receipts/Funding Totals by Organization - Displays receipt and funding totals for selected organizations to date for the budget account.



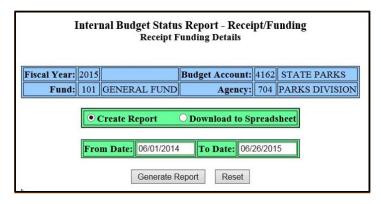
• Select the **Organization** hyperlink to view receipt/funding by sub-organization.



Receipts/Funding Transaction Details

Receipt/Funding Transaction Details - Displays each receipt and funding transaction posted to the budget account and its associated account

- Select Create a Report or Download to Spreadsheet".
- Enter a date range for the report.
- Select Generate Report.



Receipts/Funding Transaction Details Reports

This example is the outcome using **Create Report**. Document numbers are linked to **Document History Inquiry**.


								Ir	nternal Bud	lget Status	Report	Trans	action D	etail	for Selec	ted B	udget Account				
												Year: 20 Fund: 10	15 1 GENE	FRAL	FUND						
	Agency: 704 PARKS DIVISION Budget Account: 4162 STATE PARKS																				
										E	Sudget Ac	ount: 41	62 STAT	EPA	RKS						
	Transaction Detail Date Range																				
	From: 06/01/2014 To: 06/26/2015																				
Doc Number	Date	Org	Sub Org	Appr Unit	GL	Sub GL	Acct Type	Bnk Act	Amount	Job	Function	Activity	Project	Rep Cat	Customer	Line #	Comments/ Invoice #	Line Description	Ref Doc Number		Vendor Name
CR 704 00000401415	07/07/2014	0555		416200	3842		31	01	184.00							01	K ROLLEFSON	DEP #27 SV PARK USER FEES			
CR 704 00000401415	07/07/2014	0555		416200	3750		31	01	60.00							02	K ROLLEFSON	DEP #27 SV SENIOR PERMITS			
CR 704 00008018397	07/07/2014	0665		416200	3842		31	01	28.50							01	K ROLLEFSON	DEP #31 OMF PARK USER FEES			

This example is the outcome using **Download to Spreadsheet**.

From Date	To Date	DocNumber	Date	FY	Fund	Agency	Org	Org Name	Sub Org	Budget	Cat	GL	Sub GL	Acct Type
6/1/2014	6/26/2015	CR 704 00000401415	7/7/2014	2015	101	704	555	SPRING VALLEY		4162	0	3842		31
6/1/2014	6/26/2015	CR 704 00000401415	7/7/2014	2015	101	704	555	SPRING VALLEY		4162	0	3750		31
6/1/2014	6/26/2015	CR 704 00008018397	7/7/2014	2015	101	704	665	OLD LAS VEGAS MORMON FORT		4162	0	3842		31
6/1/2014	6/26/2015	CR 704 00000401563	7/7/2014	2015	101	704	556	ECHO CANYON		4162	0	3750		31
6/1/2014	6/26/2015	CR 704 00000401563	7/7/2014	2015	101	704	556	ECHO CANYON		4162	0	3842		31
6/1/2014	6/26/2015	CR 704 PARKS140707	7/8/2014	2015	101	704	663	SPRING MTN RANCH		4162	0	3842		31
6/1/2014	6/26/2015	CR 704 PARKS140707	7/8/2014	2015	101	704	662	VALLEY OF FIRE		4162	0	3842		31

Obligations & Receipts/Funding Details

Obligations & Receipt/Funding Transaction Details - Displays obligations and receipt and funding transactions posted to the budget account and its associated account coding within specified date ranges.



Obligations & Receipts/Funding Details Download

From Date	To Date	Doc Number	Date	FY	Fund	Agency	Org	OrgName	Sub Org	Budget	Cat	GL	Sub GL	Acct Type
6/1/2014	6/26/2015	RX 704 00000024916	9/3/2014	2015	101	704	5000	PLANNING & DEVELOPMENT		4162	12	8371		20
6/1/2014	6/26/2015	PC 083 00000063264	9/12/2014	2015	101	704	5000	PLANNING & DEVELOPMENT		4162	12	8371		20
6/1/2014	6/26/2015	RX 704 00000024916	9/12/2014	2015	101	704	5000	PLANNING & DEVELOPMENT		4162	12	8371		20
6/1/2014	6/26/2015	RX 704 00000025137	10/14/2014	2015	101	704	100	ADMINISTRATION		4162	4	7040		20
6/1/2014	6/26/2015	PC 083 00000063482	10/23/2014	2015	101	704	100	ADMINISTRATION		4162	4	7040		20
6/1/2014	6/26/2015	RX 704 00000025389	2/5/2015	2015	101	704	223	WASHOE LAKE		4162	95	7320		20
6/1/2014	6/26/2015	PC 083 00000063936	2/18/2015	2015	101	704	223	WASHOE LAKE		4162	95	7320		20
6/1/2014	6/26/2015	RX 704 00000025479	3/11/2015	2015	101	704	223	WASHOE LAKE		4162	95	7230		20
6/1/2014	6/26/2015	PC 083 00000064095	3/16/2015	2015	101	704	223	WASHOE LAKE		4162	95	7230		20
6/1/2014	6/26/2015	PC 083 00000063264	9/12/2014	2015	101	704	5000	PLANNING & DEVELOPMENT		4162	12	8371		21
6/1/2014	6/26/2015	PV 083 AV000050124	10/3/2014	2015	101	704	5000	PLANNING & DEVELOPMENT		4162	12	8371		21
6/1/2014	6/26/2015	PC 083 00000063482	10/23/2014	2015	101	704	100	ADMINISTRATION		4162	4	7040		21
6/1/2014	6/26/2015	PC 083 00000063482	12/16/2014	2015	101	704	100	ADMINISTRATION		4162	4	7040		21
6/1/2014	6/26/2015	PV 083 AV000050494	12/19/2014	2015	101	704	100	ADMINISTRATION		4162	4	7040		21
6/1/2014	6/26/2015	PV 083 AV000050500	12/22/2014	2015	101	704	100	ADMINISTRATION		4162	4	7040		21
6/1/2014	6/26/2015	PC 083 00000063936	2/18/2015	2015	101	704	223	WASHOE LAKE		4162	95	7320		21
6/1/2014	6/26/2015	PC 083 00000064095	3/16/2015	2015	101	704	223	WASHOE LAKE		4162	95	7230		21
6/1/2014	6/26/2015	PV 083 AV000051030	4/30/2015	2015	101	704	223	WASHOE LAKE		4162	95	7320		21
6/1/2014	6/26/2015	PV 083 AV000051030	4/30/2015	2015	101	704	223	WASHOE LAKE		4162	95	7320		21
6/1/2014	6/26/2015	PV 083 AV000051335	6/25/2015	2015	101	704	223	WASHOE LAKE		4162	95	7230		21
6/1/2014	6/26/2015	JV 050 LPCCDQTR115	7/1/2014	2015	101	704	100	ADMINISTRATION		4162	4	7104		22
6/1/2014	6/26/2015	JV 050 LPCCDQTR115	7/1/2014	2015	101	704	5000	PLANNING & DEVELOPMENT		4162	70	7104		22
6/1/2014	6/26/2015	JV 050 LPCCDQTR115	7/1/2014	2015	101	704	221	LAKE TAHOE		4162	66	7104		22
6/1/2014	6/26/2015	JV 050 LPCCDQTR115	7/1/2014	2015	101	704	5000	PLANNING & DEVELOPMENT		4162	12	7104		22
6/1/2014	6/26/2015	P∨ 704 00001353224	7/3/2014	2015	101	704	552	BEAVER DAM		4162	26	7290		22
6/1/2014	6/26/2015	P∨ 704 00001353226	7/3/2014	2015	101	704	661	REGION HEADQUARTERS		4162	4	7291		22
6/1/2014	6/26/2015	P∨ 704 00001353226	7/3/2014	2015	101	704	663	SPRING MTN RANCH		4162	26	7290		22
6/1/2014	6/26/2015	P∨ 704 00001353226	7/3/2014	2015	101	704	663	SPRING MTN RANCH		4162	26	7290		22
6/1/2014	6/26/2015	PV 704 00001353829	7/3/2014	2015	101	704	5000	PLANNING & DEVELOPMENT		4162	3	6200		22

Obligation Totals by Category

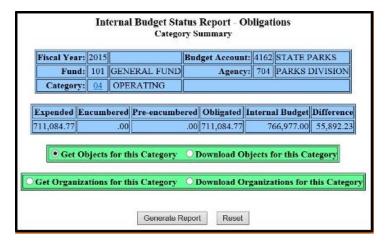
Obligation Totals by Category -Displays obligations by category and the internal budget amounts by category, as set by the agency.

		Inte	rnal Budge Ob	t Status R ligation Su			ion	s		
	Fisca	d Year: 2015		Budg	et Acce	ount: 4162	ST	ATE PARKS		
		Fund: 101	GENERAL FU	JND	Ag	ency: 704	PA	RKS DIVISIO	N	
			Ŋ	TD Actua	Inter	rnal Budge	t D	ifference		
		Total Ex	penditures 9	,064,813.30						
		Total Enc	umbrances	.00						
		Total Pre-enc	umbrances	.00						
		Total	Obligations 9	,064,813.30	12	,354,341.0	3,2	289,527.70		
		·		_						
Category	Descript	ion	Expended	Encumb	ered	Pre- encumber	ed	Obligated	Internal Budget	Difference
<u>01</u>	PERSONNEL SERVI	CES	7,270,395.4	2	.00		.00	7,270,395.42	8,199,387.00	928,991.58
02	OUT OF STATE TRA	VEL	3,461.4	4	.00		.00	3,461.44	3,515.00	53.56
03	IN STATE TRAVEL		19,747.1	5	.00		.00	19,747.15	25,071.00	5,323.85
04	OPERATING		711,084.7	7	.00		.00	711,084.77	766,977.00	55,892.23
<u>07</u>	MAINTENANCE OF GROUNDS	BLDGS &	129,690.4	2	.00		.00	129,690.42	169,596.00	39,905.58

• Select the **Category** hyperlink to view expenditure totals by GLs (object code) or organization.

Obligation Totals by Category Report

Category Summary page:



Example of the Get Objects for this Category report.

		Int	ernal Budget S Categ	tatus Report ory Summary	Obligation	1		
	Fiscal Year:	2015		Budget Acco	unt: 4162 ST.	ATE PARKS	1	
	Fund:	101	GENERAL FUN	D Age	ncy: 704 PA	RKS DIVISION	3	
	Category:	04	OPERATING					
	711,084.77		.00	.00 711,084.		77.00 55,892.2		
Object	Object Description		Expended	Encumbered	Pre- encumbered	Obligated	Internal Budget	Difference
7020	OPERATING SUPPLIES		16,066.25	.00		00 16,066.25	87,792.00	71,725.75
7025	OPERATING SUPPLIES-E		55,144.55	.00		00 55,144.55	.00	-55,144.5
7026	OPERATING SUPPLIES-F		1,295.27	.00		0 1,295.27	.00	-1,295.2

Obligations Totals by Organization

Obligations Totals by Organization - Displays obligations by organization and the internal budget amounts by organization, as set by the agency.

	Internal Budget Status Report - Obligations Obligation Summary												
	Fiscal Ye	ar: 2015]	Budge	t Account:	4162	STATE PAR	KS				
	Fu	nd: 101	GENERAL	FUND		Agency:	704	PARKS DIV	ISION				
									_				
				YTD A	Actual	Internal B	udget	Difference]				
		Total F	xpenditures	9,064,8	813.30]				
		Total En	cumbrances		.00]				
	Tot	tal Pre-en	cumbrances		.00]				
		Total	Obligations	9,064,8	813.30	12,354,3	41.00	3,289,527.70					
Org	Description		Expended	Encum	bered	Pre-encun	ıbered	Obligated	Internal Budget	Difference			
0000	PARKS DIVISION		.00		.00		.00	.00	.00	.00			
0100	ADMINISTRATION		518,852.46		.00		.00	518,852.46	2,237,223.00	1,718,370.54			
0101	REGULAR EMPLOYEES		842,150.16		.00		.00	842,150.16	911,972.00	69,821.84			
0221	LAKE TAHOE		773,097.13		.00		.00	773,097.13	908,567.00	135,469.87			

• Select an Organization.

Totals by Category for an Organization

• Select Get Totals by Category for Organization.



Displays obligation funds (expenditures plus encumbered and pre-encumbered funds) posted to an organization, the internal budget amount and the difference between them.

		Internal Budget : Organ	Status Report lization Summa	· · · · · · · · · · · · · · · · · · ·			
	Fiscal Year:	2015	Budget A	ccount: 4162 S	TATE PARKS		
	Fund:	101 GENERAL FUN	ID .	Agency: 704 P	ARKS DIVISIO)N	2
	Organization:	0100 ADMINISTRA	TION				
						_	
Category	Description	Expended	Encumbered	Pre- encumbered	Obligated	Internal Budget	Difference
02	OUT OF STATE TRAVEL	3,461.44	.00	.00	3,461.44	3,515.00	53.50
03	IN STATE TRAVEL	3,612.12	.00	.00	3,612.12	6,832.00	3,219.88
					268,351.41	283,566.00	15,214.59

Totals by Object for Category

Report displays the internal budget amounts determined by the agency and the expenditures made by the object code.



- Select Get totals by Object for Category.
- Select Generate Report.

• Select an Object Code.

From Date	To Date	Doc Numb	Date	FY	Fund	Agency	Org	Org Name	Sub Org Budget	Cat	GL	
6/1/2014	6/26/2015	RX 704 000	9/3/2014	2015	101	704	5000	PLANNING & DEVELOPMENT	416	2	12	8371
6/1/2014	6/26/2015	PC 083 000	9/12/2014	2015	101	704	5000	PLANNING & DEVELOPMENT	416	2	12	8371
6/1/2014	6/26/2015	RX 704 000	9/12/2014	2015	101	704	5000	PLANNING & DEVELOPMENT	416	2	12	8371
6/1/2014	6/26/2015	RX 704 000	10/14/2014	2015	101	704	100	ADMINISTRATION	416	2	4	7040
6/1/2014	6/26/2015	PC 083 000	10/23/2014	2015	101	704	100	ADMINISTRATION	416	2	4	7040
6/1/2014	6/26/2015	RX 704 000	2/5/2015	2015	101	704	223	WASHOE LAKE	416	2	95	7320
6/1/2014	6/26/2015	PC 083 000	2/18/2015	2015	101	704	223	WASHOE LAKE	416	2	95	7320
6/1/2014	6/26/2015	RX 704 000	3/11/2015	2015	101	704	223	WASHOE LAKE	416	2	95	7230
6/1/2014	6/26/2015	PC 083 000	3/16/2015	2015	101	704	223	WASHOE LAKE	416	2	95	7230

JOB REPORT MENU

This report displays expense and revenue totals in six different reports. Note: Information available on these reports begin with FY 2001.

Job Numbers

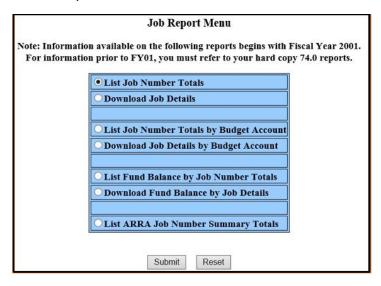
All transactions involving federal funds require a job number.

There should be one job number per grant award. NDOT, DETR and DWSS are exceptions to this rule.

- The first five characters **must** be the Federal CFDA number, without the decimal.
- The 6th and 7th characters **must** be the last two digits of the Federal fiscal year in which the grant originates.
 - In some instances, more than one grant per CFDA number will be awarded in a given Federal fiscal year. In this case, the requesting agency will add a letter at the end of the job number to further define the grant award, except that the letter "Z" may not be used in the eighth position of the job number.
- Non-Federal Job Numbers **must** begin with an alphabetic character.

Making a Selection

Select the radio button next to the desired report. We will be selecting the **List Job Number Totals** report first.



Note: The job reports in DAWN are related to the State of Nevada fiscal year, not the federal fiscal year. If the budget account and budget category fields are blank, the transactions associated with the job number you selected were posted to fund balance account types. To view details of these transactions, select **Download the Job Detail** or select the **Fund Balance by Job Number** reports.

List Job Number Totals

This report displays totals posted to a selected job number by fiscal year, fund, budget account, category and quarter with grand totals.

Job Number To	tals
• Create Report • Down	load Report
Job Number (Ex: 10025B9)	mryjane
Budget Fiscal Year (Ex: 2001)	(optional)
Submit Res	et

- Select Create Report or Download
 Report.
- Enter mryjane in the Job Number field.
- Enter a **Fiscal Year**, if desired.
- Select Submit.

The report below was the result using the **Create Report** option:

n to Selection Ser		**Note: If the Budget Account and C	Number: MRYJANE Category are blank, totals relate to Fund r reports for more detail of Fund Balance		
Fiscal Year	Fund	**Budget Account	**Budget Category	Fiscal Qtr	Job Tota
2001	101	4546	00	4	-\$781.30
2002	101	4540	03	1	\$595.20
2002	101	4540	03	2	\$122.02
2002	101	4540	04	1	\$1.798.50
2002	101	4540	04	2	\$4.650.72
2002	101	4540	04	3	\$3.658.9
2002	101	4540	04	4	\$852.07
2002	101	4540	26	2	\$65.11

The report below was the result using the **Download Report** option:

Job Number	Fiscal Yea	Fund	Budget Account	Budget Category	Fiscal Quarter	Job Total
'MRYJANE	2001	'101	4546	'00	'4	-781.3
'MRYJANE	2002	'101	4540	'03	'1	595.2
'MRYJANE	2002	'101	4540	'03	'2	122.02
MRYJANE	2002	'101	4540	'04	'1	1798.5

Download Job Details

The **Download Job Details** provides transaction details posted to the selected job number. This report downloads to an Excel spreadsheet only.

Job Number Detail Download								
Job Number (Ex: 10025B9)	mryjane							
	(optional)							
Budget Fiscal Year (Ex: 2001)	(optional)							
Budget Fiscal Year(Ex: 2001)From Date(Ex: 07/01/2000)	(optional) 07/01/2000							

- Enter mryjane in the Job Number field.
- Enter a Fiscal Year, if desired.

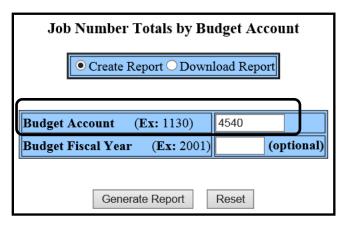
NOTE: This will be the State of Nevada fiscal year, not the Federal fiscal year.

- Enter a date range for the report.
- Select Generate Report.

Job Number	FY	Fund	Agcy	Org	Sub Org	Bud Acct	Cat	GL	GL Desc	Acct Type	Document Number	Doc Desc	Accep Date	Amount
'MRYJANE	2007	101	550	0100		4547	10	7020	OPERATIN	21'	PD 550 N7	'BH	107/06/2006	14.3
'MRYJANE	2007	101	\$550	10100	•	4547	10	7020	OPERATIN	21'	PD 550 N7	'BH	107/06/2006	12.9
'MRYJANE	2007	101	550	0100		4547	10	7020	OPERATIN	21'	PD 550 N7	'BH	07/06/2006	12.23
MRYJANE	2007	101	550	0100		4547	10	7110	NON-STAT	22'	PV 550 A0	1ST QTR	07/06/2006	1219.71
MRYJANE	2007	101	\$550	0100	•	4547	100	3601	LICENSES	31'	CR 550 61	'LM-DEPO	07/06/2006	-650
'MRYJANE	2007	101	550	0100		4547	00	3601	LICENSES	'31'	CR 550 61	LM-DEPO	07/13/2006	-1460

List Job Number Totals by Budget Account

The **List Job Number Totals by Budget Account** displays job totals for selected budget accounts by fiscal year, fund, and job number.



- Select Create Report or Download Report.
- Enter **4540** or another Budget Account.
- Enter Fiscal Year if desired.

NOTE: This will be the State of Nevada fiscal year, not the Federal fiscal year.

Select Generate Report.

	Job Number Totals by Budget Account											
	Budget Account: 4540											
Fiscal Year	l Year Fund Job Number Job Description		Fiscal Qtr	Total Revenue Amounts	Total Expenditures Amounts	Job Total Amount						
2001	101	10025F0	IMPORTED FIRE ANTS FFY00	1	.00	14,580.58	14,580.58					
2001	101	10025H0	GRASSHOPPER CROP PROTECTION	1	.00	6,862.14	6,862.14					
2001	101	10477H0	SHELL EGG SURVEILLANCE FY 00	1	.00	17.06	17.06					
2001	101	40913	BUDGET 4540, #913	1	.00	9,430.51	9,430.51					
2001	101	66700P0	EPA ENFORCEMENT FFY00	1	.00	96.50	96.50					

The report below was the result using the **Create Report** option:

The report below was the result using the **Download Report** option:

Job Numb	er Job Description	Fiscal Year	Fund	Budget Account	Fiscal Qtr	Total Revenue	Total Expenditures	Job Total
'W&M	WEIGHTS & MEASURES	2001	'101	4540	4	9116.09	0	9116.09
'WEEDS	WEED SPRAYING	2001	'101	4540	4	-5609.2	5972.09	362.89
'WEEDS	WEED SPRAYING	2003	'101	4540	3	0	-881.9	-881.9
'WEEDS	WEED SPRAYING	2002	'101	4540	1	0	763	763
PLANT	PLANT INDUSTRY	2003	'101	4540	2	-37170.07	384089.7	346919.63

Download Job Details by Budget Account

The **Download Job Details by Budget Account** displays detailed transactions of selected budget accounts and fiscal years.



• Enter 4540 in the Budget Account field.

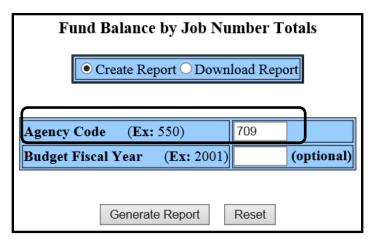
• Enter the **current fiscal year** in the Fiscal Year field. This is a required field.

- Enter a date range.
- Select Generate Report.

ob Number	FY	Fund	Agency	Org	Sub Org	Budget Acct	Budget Cat	GL	GL Description	Sub GL	Account Type	Document Number
ORGANIC	2014	'101	'550	'0400	t	'4540	'01	'5200	WORKERS COMPENSATION	ı	'22	JV 550 CNT4241081
ORGANIC	'2014	'101	'550	'0400	1	'4540	'01	'5200	WORKERS COMPENSATION	I.	'22	JV 550 CNT4301150
ORGANIC	'2014	'101	'550	'0400	r	'4540	'01	'5200	WORKERS COMPENSATION	I	'22	JV 550 CNT4390328
ORGANIC	2014	'101	'550	'0400	1	'4540	'01	'5200	WORKERS COMPENSATION	1	'22	JV 550 CNT4450924

List Fund Balance by Job Number Totals

The **List Fund Balance by Job Number Totals** displays transactions (such as funds carried forward from a prior fiscal year) that have job numbers associated with them.



• Select Create Report or Download Report.

- Enter an Agency Code.
- Enter a Fiscal Year if desired.

NOTE: This will be the State of Nevada fiscal year, not the Federal fiscal year.

• Select Generate Report.

Fund Balance by Job Number Totals										
			Agency: 550							
to Selection Screet	1									
Fiscal Year	Fund	Job Number	Balance Sheet Account	Job Total						
2002	101	PROCERT	2511	-\$117.00						
2002	101	JRAG	2511	-\$194,947.00						
	101	JRAG VRE	2511 2511							
2002				-\$12,909.00						
2002 2002	101	VRE	2511	-\$194,947.00 +\$12,909.00 -\$108.051.00 -\$344,409.00						

The report below was the result using the **Create Report** option:

The report below was the result using the **Download Report** option:

Agency	Fiscal Year	Fund	Balance Sheet Account	Job Number	Job Total
'550	'2002	'101	'2511	'PROCERT	-117
'550	'2002	'101	'2511	'JRAG	-194947
'550	'2002	'101	'2511	'VRE	-12909
'550	'2002	'101	'2511	'GOPROMO	-108051
'550	'2002	'101	'2511	'BRANDS	-344409
'550	'2002	'101	'2511	'GASPOLL	-275510

Download Fund Balance by Job Details

List **Download Fund Balance by Job Details** displays detailed transactions and fund balance account types (such as funds carried forward from a prior fiscal year) that have job numbers associated with them.

	Fund Balance by Job Number Details Download									
U	Agency Code (Ex: 550)	709								
	Budget Fiscal Year (Ex: 2001)	(optional)								
	From Date (Ex: 07/01/2000)	07/01/2000								
	To Date (Ex: 06/30/2001)	07/06/2015								
	Generate Report	Reset								

- Enter an Agency Code.
- Enter a Fiscal Year if desired.
- Enter a date range.
- Select Generate Report.

Job Number FY		Fund	Agency	Org	Sub Org	Budget Acct	Budget CaGL	GL Description	Sub GL	Account T Document Number
12113	2002	101	709	7100			25	20 FED FUNDS FROM PREV YEAR		3 JV 709 JVR3650
12113	2004	101	709	7100			25	20 FED FUNDS FROM PREV YEAR		3 JV 709 JVR10943
12113	2009	101	709	71.00			25	20 FED FUNDS FROM PREV YEAR		3 JV 709 JVR29459
12113D1	2002	101	709	D100			25	20 FED FUNDS FROM PREV YEAR		3 JV 709 JVR3650
12113D1	2004	101	709	D100			25	20 FED FUNDS FROM PREV YEAR		3 JV 709 JVR10943
12113D1	2006	101	709	D100			25	20 FED FUNDS FROM PREV YEAR		3 JV 709 JVR18918
12113D2	2002	101	709	D200			25	20 FED FUNDS FROM PREV YEAR		3 JV 709 JVR3650
12113D2	2004	101	709	D200			25	20 FED FUNDS FROM PREV YEAR		3 JV 709 JVR10943
12113D3	2002	101	709	D300			25	20 FED FUNDS FROM PREV YEAR		3 JV 709 JVR3650
12113D3	2004	101	709	D300			25	20 FED FUNDS FROM PREV YEAR		3 JV 709 JVR10943
12113D3	2006	101	709	D300			25	20 FED FUNDS FROM PREV YEAR		3 JV 709 JVR18918
15503A	2002	101	709	300			25	20 FED FUNDS FROM PREV YEAR		3 JV 709 JVR2882
6645893	2003	101	709	SFOD			25	20 FED FUNDS FROM PREV YEAR		3 JV 709 JVR4378
66463A	2003	101	709	7600			25	20 FED FUNDS FROM PREV YEAR		3 JV 709 JVR4378
66468A	2003	101	709	9200			25	11 BALANCE FORWARD FROM PREV	YEAR	3 JV 709 JVR4377

List ARRA Job Number Summary Totals

List ARRA Job Number Summary Totals displays American Recovery and Reinvestment Act (ARRA) job numbers with total to date revenue and expenditures.

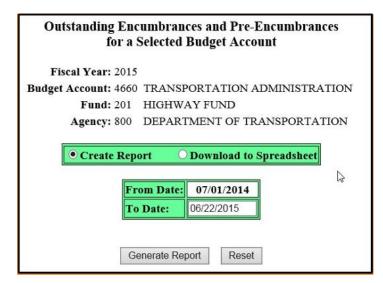
ARRA (American Recov	ery and Reinvestme	ent Act) Job Number S	Summary Totals
Job Numb	er Revenue Amounts	Expenditures Amounts	
1056110	Z 878,346.00	878,346.00	
10561RA	Z 869,322.00	869,322.00	
1056809	Z 200,526.00	200,526.00	
1056810	Z 218,508.00	218,508.00	
1057811	Z 1,468,423.96	1,468,423.96	
1057909	Z 678,619.00	678,618.95	
1057910	Z .00	1,135.00	
1068809	Z 19,489.14	19,489.14	
1068860	Z 1,314,100.00	1,314,100.00	
1068861	Z 2,004,423.40	2,004,423.40	l≽.
1068862	Z 310,000.00	310,000.00	hđ
1068863	Z 490,000.00	490,000.00	
10688A9	Z 1,078,181.54	1,061,916.56	
10688B9	Z 535,815.06	524,419.73	
10688C9	Z 635,204.03	617,137.97	
10688H9	Z 725,917.12	711,269.58	

ENCUMBRANCE DETAIL REPORT

This report displays purchasing documents that have encumbered budgetary funds, but have not yet been paid.

	tanding Encumbrances and Pre- Enter either a Budget Account or Ager		
	Fiscal Year (Ex: 2002)	2015	
\square	Budget Account (Ex: 1030 or List)	4660	
	Agency (Ex. 060) Fund (Ex: 101)		
	Submit Reset		

- Use the current fiscal year. The field will default to the current fiscal year.
- Enter either a **Budget Account** or **Agency** or **Fund**. We will be using **budget account #4660** in this example.



- Select Create Report or Download to Spreadsheet.
- Enter a **To Date**. The **From Date** will default to the beginning of the fiscal year you are searching.

The report below was the result using the Create Report option:

	C			ces and Pre-Enc Budget Account						
	Fiscal Year: 2015 Budget Account: 4660 TRANSPORTATION ADMINISTRATION Fund: 201 HIGHWAY FUND Agency: 800 DEPARTMENT OF TRANSPORTATION									
	Transaction Detail Date Range: 07/01/2014 - 06/22/2015 Category Doc Number Accept Date Outstanding Amount Vendor Number Vendor Name									
Category	Doc Number	Accept Date	Amount	Vendor Number	Vendor Name					
04	RX 083 NDEQ015482	06/03/2015	10,625.00	NDOTPURCH	NDOT Data Interchange Vendor					
04	RX 083 NDHQ21915	06/12/2015	6,439.91	NDOTPURCH	NDOT Data Interchange Vendor					
04	RX 083 NDHQ22615	06/15/2015	5,050.70	NDOTPURCH	NDOT Data Interchange Vendor					
04	RX 083 NDHQ23115	06/16/2015	35,800.00	NDOTPURCH	NDOT Data Interchange Vendor					
04	RX 083 NDHQ23715	06/17/2015	64,507.00	NDOTPURCH	NDOT Data Interchange Vendor					
04	RX 083 NDHQ23815	06/17/2015	12,750.00	NDOTPURCH	NDOT Data Interchange Vendor					
04	RX 083 NDHQ24015	06/18/2015	12,139.33	NDOTPURCH	NDOT Data Interchange Vendor					
04	RX 083 NDHQ24115	06/18/2015	6,427.00	NDOTPURCH	NDOT Data Interchange Vendor					

From this page you may select a document number hyperlink for details on the purchasing documents.

From								Sub				Sub	Acet								
Date		Doc Number		FY	Fund	Agency	0rg	Org	Budget	Cat	GL	GL	Туре	dot	Function	Attivity	Project.	Rep Cat	Amount	Ref Doc Number	Vendor#
7/1/2014	5/22/2015	FX083NDEQ015482	5/3/2015	2015	201	800	C240		4550		7870		20						10625		NDOTPURCH
7/1/2014	6/22/2015	FX083NDHQ21915	6/12/2015	2015	201	800	A867		4550		7460		20						5039.92		NDOTPURCH
7/1/2014	6/22/2015	F20083NDHQ21915	6/12/2015	2015	201	600	A067		4550	1	7465		20						1399.99		NDOTPURCH
7/1/2014	6/22/2015	FX083NDHQ22615	6/15/2015	2015	201	908	C102		4560	4	7465		20						5050.7		NDOTPURCH
7/1/2014	6/22/2015	RX083NDHQ23115	5/16/2015	2015	201	800	A067		4550		7299		20						35800		NDOTPURCH
7/1/2014	6/22/2015	EX083NDHQ23715	6/17/2015	2015	201	800	A867		4550		7460		20						41420		NDOTPURCH
7/1/2014	6/22/2015	FX083NDHQ23715	6/17/2015	2015	201	800	A067		4550	1	7465		20						5130		NDOTPURCH
7/1/2014	6/22/2015	FX083NDHQ23715	6/17/2015	2015	201	908	A867		4660	4	7073		20						17957		NDOTPURCH.
7/1/2014	5/22/2015	RX083NDHQ23815	5/17/2015	2015	201	800	A067		4550		7770		20						12750		NDOTPURCH
7/1/2014	6/22/2015	EX083NDHQ24015	6/18/2015	2015	201	800	C101		4660		7450		20						12139.33		NDOTPURCH
7/1/2014	6/22/2015	F0:0003NDHQ24115	6/18/2015	2015	201	600	A005		4560	1	7121		20						6427		NDOTPURCH
7/1/2014	6/22/2015	FX083NDHQ24215	6/19/2015	2015	201	800	A067		4660	4	7027		20						10229.7		NDOTPURCH.
7/1/2014	6/22/2015	FX083NDHQ24315	5/19/2015	2015	201	800	A867		4550		7450		20						55898.7		NDOTPURCH
7/1/2014	6/22/2015	FX083NDHQ24315	6/19/2015	2015	201	800	A867		4550		7291		20						5198.7		NDOTPURCH
7/1/2014	6/22/2015	PC08300000063135	8/20/2014	2015	201	600	C240		4560	1	7634		21						15042.1	PX063NDEQ015315	PUR0005322
7/1/2014	6/22/2015	PC0830000064071	3/10/2015	2015	201	908	C298		4560	4	7029		21						44351.5	RX083NDHQ17515	PUR0005421
7/1/2014	6/22/2015	PC08300000064168	3/27/2015	2015	201	800	C767		4550		7151		21						190029	RK083NDEQ015407	PUR0003670 A
7/1/2014	6/22/2015	PC0830000064169	3/27/2015	2015	201	800	C767		4550		7151		21						190029	RX083NDEQ015406	PUE00036707
7/1/2014	6/22/2015	PC0000000064234	4/0/2015	2015	201	000	C296		4560	1 8	707C		21						16795.25	PX000NDEQ015411	PUR00000297
7/1/2014	6/22/2015	PC08300000064388	5/8/2015	2015	201	800	C341		4560	4	7870		21						19284.84	RX089NDEQ015449	PUR0005222
7/1/2014	6/22/2015	PC08300000064405	5/12/2015	2015	201	800	C092		4550		7450		21						1357.09	RK083NDHQ19215	PURC004987
7/1/2014	6/22/2015	PC0830000064405	5/12/2015	2015	201	800	0092		4550		7465		21						6188.66	RX083NDHQ19215	PUR0004987
7/1/2014	6/22/2015	PC0000000064455	5/21/2015	2015	201	600	0026		4560	1	7972		21						10416	PX003NDHQ19915	PUR0002604
7/1/2014	6/22/2015	PC0830000064463	5/22/2015	2015	201	800	0040		4560	4	7972		21						20146	RX083NDHQ20215	PURC688748
7/1/2014	6/22/2015	PC0830000064477	5/26/2015	2015	201	800	C929		4550		7973		21						22834.21	RK083NDHQ20515	PUR0005665
7/1/2014	6/22/2015	PC0830000064486	5/27/2015	2015	201	800	C298		4550		787C		21						37626	RX083NDHQ20315	PUE0000588
7/1/2014	6/22/2015	PC0000000064407	5/27/2015	2015	201	600	C929		4560	1 8	7972		21						7001.2	RX000NDHQ20415	PUR0000029
7/1/2014	6/22/2015	PC08300000064489	5/27/2015	2015	201	800	0016		4560	4	7073		21						10070	RX083NDHQ20815	PUR0000493
7/1/2014	6/22/2015	PC0830000064490	5/27/2015	2015	201	800	C298		4550		787C		21						42255	RK083NDHQ20715	PUR0005421
7/1/2014	6/22/2015	PC0830000064504	5/28/2015	2015	201	800	C298		4550		787C		21						19130	RX083NDEQ015474	PUR0004957
7/1/2014	6/22/2015	PC0000000064527	6/1/2015	2015	201	600	0929		4560	1	7972		21						5756	RX003NDHQ21015	PUR0000740
7/1/2014	6/22/2015	PC08300000064548	5/2/2015	2015	201	500	C231		4560	4	7870		21						29475	RX083NDEQ015478	PUR0000158
7/1/2014	6/22/2015	PC08300000064549	5/3/2015	2015	201	800	C196		4550		787U		21						53424	RK083NDEQ015448	PUR0000155
7/1/2014	6/22/2015	PC0830000064549	6/16/2015	2015	201	008	C196		4550		7870		21						491.99		PU80000155

The report below was the result using the **Download to Spreadsheet** option:

FIXED ASSET INVENTORY REPORT

This report displays fixed assets by location code and/or asset type. What are the location codes for your agency?

Purchasing Fixed Asset Inventory Report												
Create Report ODownload Report												
List Location Codes by Agency												
You can search for location using the wildcard character %, ensuring that all 4 digits of the location are entered IE: "T%%%" or "123%"												
Agency OR Location Code OR From Location To Location												
You can limit your search to one asset type if desired by entering it here; otherwise, all types will be searched. For a description of asset types please see "Get Help".												
Asset Type												
Get HELP												
Generate Report Reset												

If you do not know the location codes for your agency then you can obtain a list of those location codes here.



 Select the desired Agency number from the drop down list.
 In this example we are using agency #060.

	Fixed Asset Agency Location Codes										
AGENCY 060 - CONTROLLER'S OFFICE has fixed assets at the following locations:											
Location Code	Location Agency Name	Location Address									
0086	CONTROLLER'S OFFICE	101 NORTH CARSON STREET #5									
0544	CONTROLLERS OFFICE	515 E MUSSER ST, 2ND FLR									
0645	CONTROLLERS TRAINING ROOM	727 FAIRVIEW DR STE C, CC									
0779	CONTROLLERS/FAST FACILITY	4615 W SUNSET RD LV									
0780	CONTROLLER'S/SEOC NAT. GUARD	2478 FAIRVIEW DR									
0996	CONTROLLERS TRAINING ROOM	727 FAIRVIEW DR STE B, CC									
1001	CONTROLLER'S	555 E WASHINGTON AVE ST4300 LV									

Once you obtain your location code listing for your agency, you may also **Download the Report** to Excel. This option can be very helpful if you have a large number of location codes.

The location code listing includes the location code, location name and location address to locate the fixed asset locations for the agency.

Once you know the location codes for your agency, you can then obtain a **Fixed Asset Inventory Report**.

Purchasing Fixed Asset Inventory Report											
Create Report ODownload Report											
List Location Codes by Agency											
You can search for location using the wildcard character %. ensuring that all 4 digits of the location are entered IE: "T%%%%" or "123%"											
Agency OR Location Code 1001 OR From Location To Location											
You can limit your search to one asset type if desired by entering it here; otherwise, all types will be searched. For a description of asset types please see "Get Help".											
1 ou can mint your search to one asset type it desired by entering it nerv, ouerwise, an type will be searched. For a description of asset types please see 'Get help'.											
<u>Get HELP</u>											
Generate Report Reset											

- Select Create Report or Download Report.
- Enter an **Agency** or;
- Enter a Location Code or a range of Location Codes.
- Enter an **Asset Type**, if desired.

To locate the **Fixed Asset Manual** or if you have any questions or need any assistance in regards to your annual inventory, contact State Purchasing directly at (775) 684-0170.

The report below was the result using the **Create Report** option:

					Purcha	sing Fixed	Asset	Inven	tory Rej	port					
				Loca	et Typ	e is: ALL									
Location Code	Location Address	Fixed Asset Type	Fixed Asset Number	Betterment Number	Description	Serial Number	License Number		Asset Value	Asset PO Number	Betterment PO Number	Acquisition Date	Date of Last Inventory	Appropriation Unit	Notes
1001	555 E WASHINGTON AVE ST4300 LV	E	296972	00	LAPTOP: GATEWAY M255-E				1,869.18	PC 083 00000046302		05/02/2007	04/2015	113026	
TOTAL for Asset Number: E296972									1,869.18						
1001	555 E WASHINGTON AVE ST4300 LV	E	321752	00	COMPUTER HP COMPAQ 8100 ELITE	MXL0380G02			816.00	PC 083 00000055815		10/06/2010	04/2015	113026	
TOTAL fo	r Asset Number: E32	1752							816.00						
1001	555 E WASHINGTON AVE ST4300 LV	E	321753	00	COMPUTER HP COMPAQ 8100 ELITE	MXL0390G03			\$16.00	PC 083 00000055815		10/06/2010	04/2015	113026	
TOTAL fo	r Asset Number: E32	1753							816.00						
1001	555 E WASHINGTON AVE ST4300 LV	E	321754	00	COMPUTER HP COMPAQ 8100 ELITE	MXL0380G04			816.00	PC 083 00000055815		10/06/2010	04 / 2015	113026	
TOTAL fo	r Asset Number: E32	1754							816.00						
1001	555 E WASHINGTON AVE ST4300 LV	F	321756	00	COMPUTER HP COMPAQ 8100 ELITE	MXL0380G06			816.00	PC 083 00000055815		10/06/2010	04/2015	113026	
TOTAL fo	r Asset Number: E32	1756							816.00						
1001	555 E WASHINGTON AVE ST4300 LV	E	323132	00	KW laptop	CNF047532T			749.00	PC 083 00000056113		01/12/2011	04/2015	113026	
TOTAL fo	r Asset Number: E32	3132							749.00						
Total Am	ount								\$5,882.18						

Location	Location Address	Fixed Asset	Asset	Betterme nt Number	Description	Serial Number	License Number	Model Year	Asset Value	Asset PO Number
		Туре				senarivumber	Number	rear		
1001	555 E WASHINGTON AVE ST4300 LV	E	296972	0	LAPTOP: GATEWAY M255-E				1,869.18	PC 083 00000046302
1001	555 E WASHINGTON AVE ST4300 LV	E	321752	0	COMPUTER HP COMPAQ 8100 EUTE	MD(L0380G02			816.00	PC 083 00000055815
1001	555 E WASHINGTON AVE ST4300 LV	E	321753	0	COMPUTER HP COMPAQ 8100 EUTE	MXL0380G03			816.00	PC 083 00000055815
1001	555 E WASHINGTON AVE ST4300 LV	E	321754	0	COMPUTER HP COMPAQ 8100 EUTE	MD0L0380G04			816.00	PC 083 00000055815
1001	555 E WASHINGTON AVE ST4300 LV	E	321756	0	COMPUTER HP COMPAQ 8100 EUTE	MXL0380G06			816.00	PC 083 00000055815
1001	555 E WASHINGTON AVE ST4300 LV	E	323132	0	KW laptop	CNF047532T			749.00	PC 083 00000056113

The report below was the result using the **Download Report** option:

STALE CHECK REPORT

The **Stale Check Report** displays checks that have gone stale (uncashed), for more than 180 days, by **Budget Account**, **Agency** or **Fund**.

	Sta	le Check F	Report		
	• Create R	eport ODo	wnload I	Report	
Enter	a Budget Ac (Blank entr	count and/or ries are conside			Tund
	Budget Acco	ount (Ex:	1001) 4	660	
	Agency	(Ex: 0)60)		
	Fund	(Ex:	101)		
		-OR-			
	Selec	t One Warra	int Type		
OPR	(Payroll) C	WF (Welfa	re) 🔿 V	VL (Wild	ilife)
	Gener	ate Report	Reset	t	

- Select Create Report or Download Report.
- Enter Budget Account, Agency and/or Fund, or
- Select One Warrant Type.
- Select Generate Report.

The report below was the result using the **Create Report** option, the example is the outcome using **budget account #2891**.

Return	to Selection	n Scree	B			Office of the	e of Nevada e State Cor Check Repo	atroller				
						Fund: Agency:	Budget Ac	count: 2891				
Fund	Agency	Org	Budget Account	GL	Vendor#	Vendor Name	Voucher Date	Voucher#	Check Date	Check Number	Voucher Amount	Check Amount
101	332	0000	2891	7372	T29002477	MARQUIS WHOS WHO LLC	07/01/04	PV33200000329550	07/01/04	00003732428	348.95	348.93
101	332	0000	2891	7371	T81074917	WESTERNLORE PRESS	12/09/04	PV33200000382137	12/10/04	00003862119	76.00	76.00
101	332	0000	2891	7750	T29004221	SKARL, SUSIE A	01/13/05	PV33200000393064	01/14/05	00003885223	6.50	6.50
101	332	0000	2891	7373	T80943327	CONGRESSIONAL QUARTERLY INC	08/28/06	PV33200000584323	08/30/06	00004339569	29.95	29.93
									Voucher	Fotal 461.40	Check To	al 461.40

The report below was the result using the **Download to Spreadsheet** option:

Fund	Agency	Org	BIAc	GL	Vendor Code	Vendor Name	Voucher Date	Voucher Number	Check Date	Check #	Voucher Amt	Check Arnnt
'101	'332	'0000'	2891	7372	'T29002477	MARQUIS WHOS WHO LLC	'07/01/04	'PV33200000329550	07/01/04	100003732428	348,95	348.95
'101	'332	0000	2891	'7371	'T81074917	VESTERNLORE PRESS	12/09/04	'PV33200000382137	12/10/04	100003862119	76	76
'101	'332	'0000'	2891	7750	T29004221	SKARL, SUSIE A	'01/13/05	'PV33200000393064	'01/14/05	00003885223	6.5	6.5
'101	'332	'0000'	2891	7373	T80943327	CONGRESSIONAL QUARTERL	'08/28/06	'PV33200000584323	108/30/06	100004339569	29.95	29.95